

waterplay®

PRODUCT CATALOGUE

CEDRIC ARCHER PARK ROCKHAMPTON | AUSTRALIA municipal park

"If there is **magic** in this planet it is contained in water."

Loren Eiseley American anthropologist (1907-1977)





connecting the world through play.

The joy of play brings people and neighbourhoods together and makes the planet more livable and socially just. Be a part of the movement toward a healthier, happier, global community by unleashing the exhilarating potential of aquatic play for developing minds, thrill seekers, budding explorers and the young at heart.



"Play is our brain's **favorite** way of learning."

CONTENTS

inspiration

- 4 experience the difference
- 7 where we play
- 8 design philosophy
- 10 designing play
- 14 colour options

creative collections

- 20 classic kaleidoscope
- 24 urban revolutions
- 30 urban jamsessions
- 34 themed nature
- 42 themed nautical
- 52 ehring shoreline
- 56 ehring grasslands
- 62 ehring cirque

creative solutions

- 66 play pals
- 70 stones & play clusters[™]
- 72 ground sprays
- 80 luminaries & glow effects

discovery play

- 84 waterways NEW!
- 86 discovery stream

play structures

- 88 activity towers
- 92 signature designs

gatherings collection

100 tables, benches & stools

water management

104 water management solutions

product information

- 112 technologies & materials
- 114 product index

Visit www.waterplay.com for detailed product information.

EXPERIENCE THE DIFFERENCE

Your project deserves the best. With over 30 years of experience, Waterplay has helped shape thousands of aquatic play spaces around the world. Our design theory is strict, our quality is unmatched and our products create treasured play spaces that stand the test of time.

SUPERIOR QUALITY

Waterplay strives to deliver the highest standards in the industry through the products that we offer, the people we employ, the in-house procedures we put in place and the partners and suppliers we work with.

OUR CARE VALUES

A belief that every task we undertake deserves the utmost Commitment, is approached with the Attitude that anything is possible, is fueled by teamwork based on mutual Respect and promotes an environment of Equality and collaboration.

EXPERT TEAMS

Our Waterplayers will guide you through the design process and beyond. Our team of experts is comprised of research and design specialists, engineers, in-house manufacturing and logistics, sales and marketing support, on-site service and training, as well as project support specialists.

ACCOUNTABILITY

As a community-minded company, we know safety is paramount when it comes to the people we love. At Waterplay, we value the confidence you place in us and stand behind all of our products, from concept to completion and beyond.

We call this **#theWaterplayDifference**

OUR PURPOSE IS TO CREATE A GLOBAL COMMUNITY CONNECTED THROUGH PLAY AND SOCIAL EXPERIENCES.

"When children's sense of curiosity is stimulated through water play, they are building the **scientific and mathematical** building blocks required for later academic skills."

Dr. Beverlie Dietze Director of Learning and Teaching, Okanagan College

WHERE WE PLAY

AQUATIC SOLUTIONS FOR ANY LOCATION:

MUNICIPALITIES

PARKS **URBAN AREAS** community pools wading pools **PUBLIC SPACES**



COMMERCIAL

water parks

HOLIDAY PARKS

AQUATIC FACILITIES

housing developments

HOTELS & RESORTS

entertainment centres SHOPPING CENTRES

> Visit www.waterplay.com for detailed product information.

7

PROVEN DESIGN PHILOSOPHY

Celebrated play spaces have something in common: exceptional products. From their unique functions, materials and technologies to the social experiences they nurture, Waterplay's products bring leading design philosophies to your project.

EXPERIENCE

The true value of play comes from the experiences we have. When play is fun, fresh and exciting for a child, learning flows naturally. Waterplay products focus on collaboration, physical movement, scientific inquiry, make believe and challenging play, supporting the unique development stages of every waterplayer.

SUSTAINABILITY

Our non-toxic materials and coatings ensure safety for waterplayers and the environment. We are committed to designing products with low flow rates and optimized water use through activation, sequencing and water management best practices.

INCLUSION

Our products are designed for maximum participation. Using universal design principles, ADA and ASTM safety standards, our products create rewarding play experiences for all ages and abilities.

8











PLAY SHOULD BE FREE...

Developing minds and bodies need freedom to test their abilities. Based on the philosophies of unstructured, free play we recommend creating spaces that aren't limited by age or physical ability, but instead thoughtfully created to allow waterplayers to **choose their own adventures and distinguish their own boundaries.**

Waterplay's three action zones were defined to inspire, embolden and energize waterplayers around the world through environments that foster specific styles of play.

ADVENTURE ZONE

Big water effects and continuous action energize the senses and creates excitement

BIG SPLASHES AND NON-STOP ACTIVITY! THE ADVENTURE ZONE IS FULL OF ENERGY AND EXCITEMENT!

Fast pace encourages quickthinking and promotes physical movement

Centrally placed and ready for action

EXPLORATION ZONE

SPRAY, DUMP, SPLASH, TEAM UP AND TAKE ON CHALLENGES -THIS UNIVERSAL SPACE INVITES COLLECTIVE FUN!

Play elements and water effects that spark inquiry and encourage physical movement Multiple opportunities for collaboration and interactive play

Provides a stepping stone between the discovery and adventure areas for a seamless play experience

DISCOVERY ZONE

A SPACE FOR THOUGHTFUL AND CONTEMPLATIVE PLAY THAT MOVES AT A MINDFUL PACE.

Gentle water effects for reduced stimulation

10

Cognitive play opportunities facilitate deep learning and flexible thinking for individual and group play Situated along the outside perimeter and away from the adventure zone for a relaxed play experience

DESIGNING FOR OPPORTUNITIES & POSSIBILITIES

overgi-

DESIGNING PLAY WITH UNLIMITED POTENTIAL

Design for the future with a sleek, flush-to-grade anchoring system.

Don't limit the possibilities of your next aquatic play project. Phase your installation, switch out spray features or plan for future expansions with **playPHASE**[™], a flush-to-grade anchoring system exclusive to Waterplay® Solutions.



Waterplay's universal playPHASE[™] base is compatible with geyser sprays (low, medium and high), a winter cap and freestanding play features.

PLAYPHASE" CAP





Prepare your project site before the spray features arrive.



Compatible with any Waterplay aquatic feature.



Flush-to-grade design safely conceals hardware.



playPHASE™ geysers works with low, medium and high flow rates.



Sleek and seamless for a flawless play space.

Do you have playPHASE™ bases already installed? Contact our sales team for an evaluation and recommendation for your next Waterplay feature!



No toe guards or dome covers required.




Simplified installation for a perfect concrete pour every time.

Find flexibility with playPHASE™

The playPHASE[™] Geyser spray adds playful water action to any space while providing the opportunity to change your space throughout its life cycle.

PLAYPHASE™ GEYSERS



MEDIUM



Stories come to life through colour. Deep blues and gentle greens, sharp reds and muted creams, each of these colours can align with your surrounding landscape, facility, adventure or moment in history to help narrate your space design.

Choose from a variety of brilliant Waterplay colour options unique to your project, or choose from one of our carefully crafted pre-set collections.

WATERPLAY'S STANDARD COLOUR PALETTE

Designed to withstand the elements, our super durable, lead-free powder coating is built to withstand extreme climate temperatures, moisture and UV exposure.



COLOUR INSPIRATION

Pairing colours can be tricky and choosing combinations that work together effectively is key to the success of your design. By selecting one of Waterplay's harmonized colour collections, you can comfortably reinforce a unified, themed appearance to ensure that your next aquatic play project hits the mark.



AQUALUME™

Make a statement in your next design with Waterplay's AquaLume™, an impact resistant and durable polymer that allows the sunlight to pass through for a truly stunning play experience.


YELLOW GREEN RED BLUE ORANGE CLEAR

DUMPING **BUCKETS**



GRAPHIC OPTION SNEAK PEEK

Waterplay has numerous graphic collection options available. Contact our sales team for more details.



LILY PAD & SOUND SPRAY

Kaleidoscope graphics ignite childlike wonder in us all.





MAROON









GREY



FREESTANDING AQUATIC PLAY

Waterplay's freestanding aquatic play collections are comprised of aquatic features designed to adapt to any environment. Transform your space into a circus, a jungle, a seaside adventure or simply complement the surrounding environment.

THE BOARDWALK AT IRA NEEDLES BLVD. ONTARIO | CANADA shopping centre

230

CREATIVE | KALEIDOSCOPE COLLECTIONS | classic collection



A child's imagination is full of bright colours and fun shapes. The Kaleidoscope Collection takes waterplayers on an action-packed, playful adventure through a real life wonderland of discovery.








CREATIVE **REVOLUTIONS** COLLECTIONS **urban** collection



The Revolutions Collection was designed on an axis. Featuring smooth lines, 360° revolutions, spirals and spheres, this stunning group of products and colours unites play with a contemporary design aesthetic.



C R E A T I V E COLLECTION

REVOLUTIONS urban collection

COLOUR THEME:



Visit www.waterplay.com for detailed product information.



small splashes



soakers & sprays








arches

activator

REVOLUTIONS

Bold and vibrant, or subtle and soothing, the Revolutions Collection builds a playful momentum in any community space.













CREATIVE JAMSESSIONS COLLECTIONS urban collection



Everyone's a musician with the JamSessions Collection. Dance under the spilling bells, plug the nozzles of the Sound Sprays, or dance on the keys of the Tappin' Tunes.



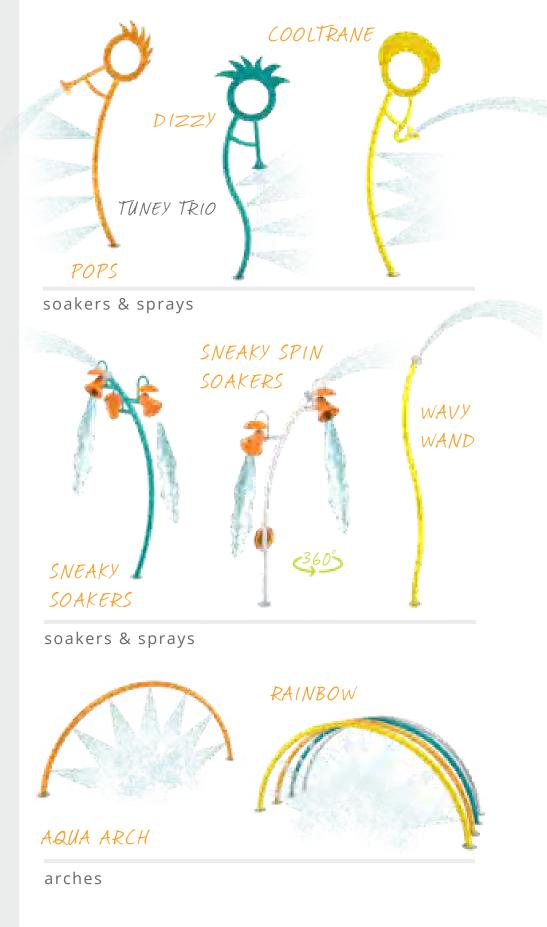
C R E A T I V E COLLECTION

JAMSESSIONS urban collection





Visit www.waterplay.com for detailed product information.






small splashes

CREATIVE | NATURE COLLECTIONS | themed collection



Embrace the great outdoors with the Nature Collection. Giant raining leaves, trees, flowers, spraying cat tails and wiggly water cannons are designed to peak the imagination of all waterplayers, young and experienced.



C R E A T I V E COLLECTION

WILDWOOD nature collection

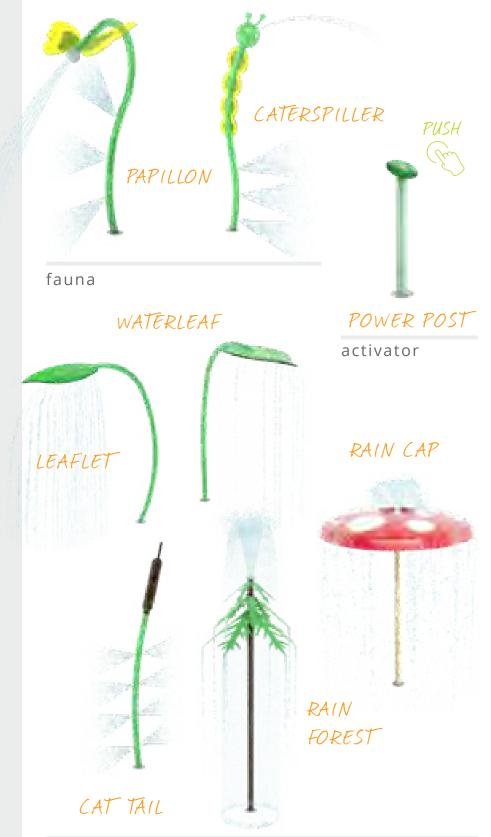
COLOUR THEME:



ACCENTS




Visit www.waterplay.com for detailed product information.



flora



flora



small splashes

ENHANCE WITH YOUR GRAPHIC!

C R E A T I V E COLLECTION

RANCH & JUNGLE nature collection





ACCENTS



Visit www.waterplay.com for detailed product information.



CHARGER

RANCH





JUNGLE



Our **Nature Collection** is adaptable. Use the Ranch and Jungle themed products to build onto the Wildwood Collection and tell a story that's not only unique, but full of themed fun!

ACCENTS

COLOUR THEME:

See pages 36 & 37 for Wildwood Collection.



NATURE

Oakvale Farm & Fauna World put an end to off-season slumps with a water park that keeps visitors cool year round. Highlighting their wildlife theme with the Wildwood Collection, the splash pad comes alive with water cannon koalas, a spiral tunnel coiled like a python and small features that introduce waterplayers to native critters like kangaroos and wombats.

OAKVALE FARM & FAUNA WORLD NEW SOUTH WALES | AUSTRALIA wildlife park



"We've got visitors traveling three hours each way just to visit our park."

Kent Sansom, Owner

41

CREATIVE | NAUTICAL COLLECTIONS | themed collection



Escape to the high seas. The Nautical Collection is sure to unleash adventure and courage in waterplayers of all ages and abilities. Brave the open water on the H.M.S. Waterplay, spray the nearest pirate or make friends with the wiggly Octopus!



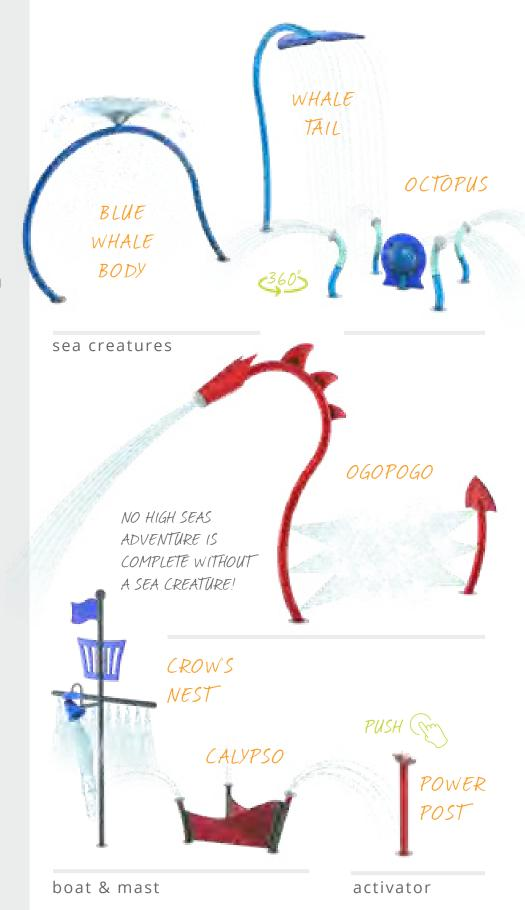
C R E A T I V E COLLECTION

HIGH SEAS nautical collection

COLOUR THEME:

ACCENTS

Visit www.waterplay.com for detailed product information.





soakers & sprays

NAUTICAL

Inspired by South Africa's subtropical beaches, the **WavePark Gateway Entertainment Centre** takes families on a refreshingly cool adventure. Set sail on a magnificent pirate ship, navigate tidal waves from the Mega Soaker and hang out under the showering palms. The perfect reward after a busy day of shopping.



WAVEPARK GATEWAY DURBAN | SOUTH AFRICA entertainment centre

CREATIVE COLLECTION

SURF SPRAY nautical collection



sprays and cannons



POLY PALMS



The Surf Spray Collection

perfectly embodies the serenity and playfulness of the beach. Use these features together with the High Seas Collection to slow down your nautical adventure and create a Zen play space full of surf, sun and fun.

See pages 44 & 45 for High Seas Collection.



C R E A T I V E COLLECTION

PLAY CLUSTERS™ nautical collection

Voyages Play Clusters™ offer an action-packed play solution with a compact footprint to accommodate any space or budget.



Visit www.waterplay.com for detailed product information.

voyages play clusters™

SET A COURSE FOR ADVENTURE WITH VOYAGES!

Perfect as a stand-alone attraction or part of a larger design, the Voyages Play Clusters[™] bring playful ships and sailing vessels to your next adventure! From the small and compact Skiff to the deluxe Schooner—each cluster offers a unique set of water effects and footprints to complement every space.



CREATIVE SHORELINE COLLECTIONS by ehring

Ehring Collections

A product design collaboration with Markus Ehring, world-renowned public space designer, the Ehring Collections by Waterplay are the perfect balance of play value, beauty, form and function.







Designed for exploration, soaring water effects and big splashes, **the Shoreline Collection** guides waterplayers from the grassy meadows into a tidal zone of sneaky sea shells, curious gulls and dancing kites.



C R E A T I V E COLLECTION

SHORELINE by ehring

COLOUR THEME:







Visit www.waterplay.com for detailed product information.



big splash

TURN UP THE FUN WITH THE SOAKER'S ADJUSTABLE SPLASH PLATE!

BEACH BALL SOAKER



WHIRLER

activator



KITE



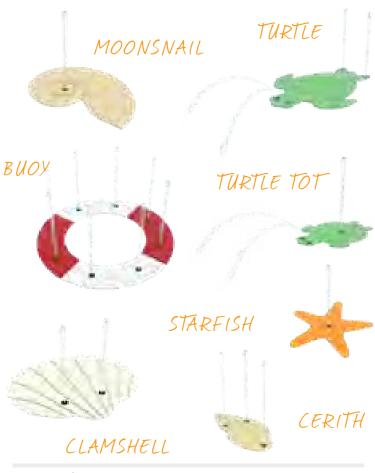
soakers & sprays







soakers & sprays



ground sprays

CREATIVE GRASSLANDS COLLECTIONS by ehring




Tall blades of grass, whimsical wildflowers, smooth stones and friendly creatures—the Grasslands Collection brings the wonder and beauty of nature to the play pad.



C R E A T I V E COLLECTION

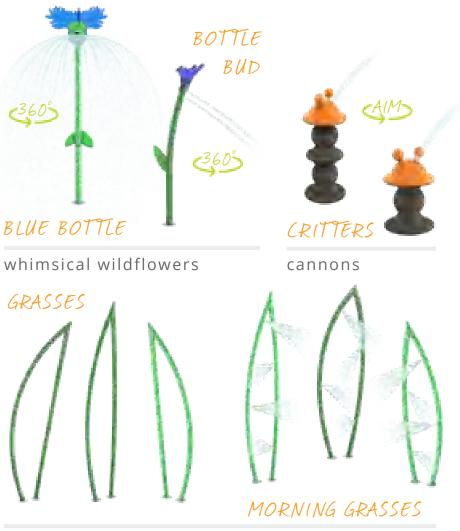
GRASSLANDS by ehring



whimsical wildflowers



Visit www.waterplay.com for detailed product information.



friendly shoots of grass



GRASSLANDS

Find your way through giant wild flowers and splashing dew drops at these nature-inspired aquatic play spaces. These modern, eco-friendly designs create an attractive public space where communities can gather, relax and connect through play.





"Thoughtfully selected colour palettes not only **influence the beauty** of the space but also the way people play and interact." Markus Ehring

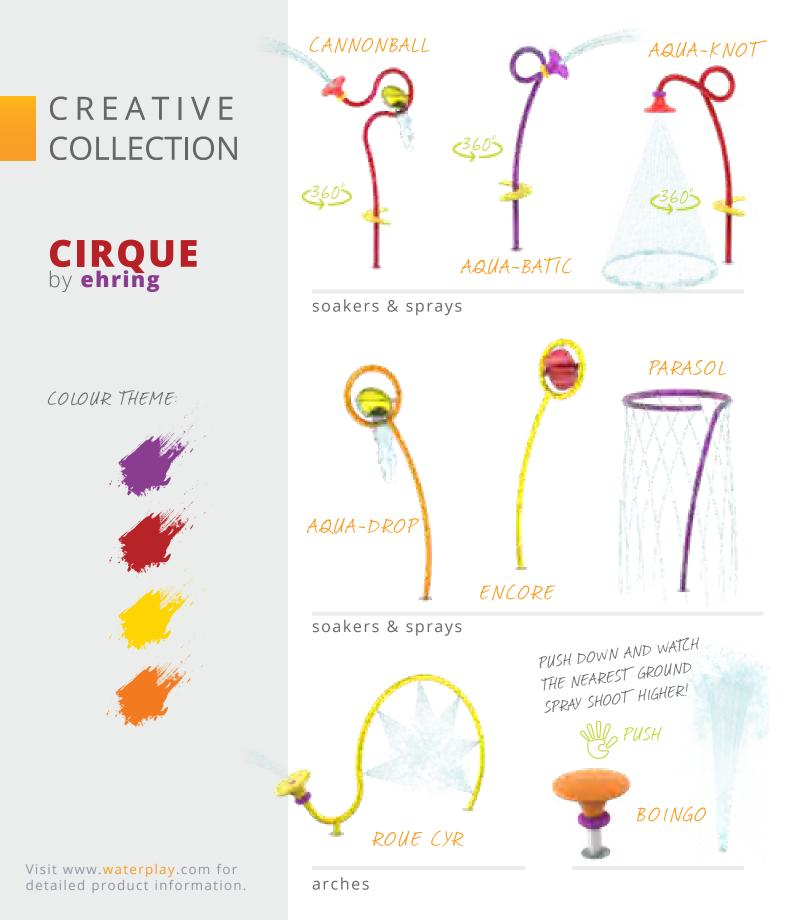
Narkus Enring Public space designer, Germany PRAIRIE WINDS PARK ALBERTA | CANADA community park

CREATIVE CIRQUE by ehring



The Cirque Collection is designed for collaborative fun. Push, spin, plug and take aim. This troupe of whimsical and looping play features delights waterplayers with a spectacular water show.





FREESTANDING AQUATIC PLAY ehring collection CIRQUE



cannons

small splashes



BIG TOP SOAKER

BATON

PRESTO



activators



RINGMASTER

WATCH THE BUCKET FILL AND GET READY FOR THE BIG SPLASH!

big splashes

CREATIVE | PLAY PALS SOLUTIONS | product collection



Play Pals move through any collection or play space! Whether you want to add more fun to your **JamSessions** design, or build out a **Wildwood** adventure, Play Pals fit seamlessly into any space to help tell your story.





soakers & sprays

detailed product information.



WATER-O





SPIRAL TUNNEL



O-RIGINAL

CUSTOMIZABLE WITH A CITY NAME, LOGO, OR SPONSOR RECOGNITION

arches

STONES & PLAY CLUSTERS™

KIDS CARE SPRAY PARK BRITISH COLUMBIA | CANADA community park

Delight the senses with Stones! Inspired by the smooth pebbles of a shoreline, these giant stones provide a calm space for kids to rest, relax and explore gentle water effects. Stones are available in both dry and spraying options and feature a sand-blasted surface for safe play.



serene stones

70

Visit www.waterplay.com for detailed product information.

FREESTANDING AQUATIC PLAY creative solutions STONES & PLAY CLUSTERS™

Seashells with a circle of stones create a contemplative tide pool for scientific exploration.

PLAY CLUSTERS™

Encourage specific play styles through clusters of play perfect for any setting.




UNCOVER POCKETS OF PLAY AS THE TIDE FLOWS BETWEEN LAND AND SEA. WHEN WATERS RETREAT, SHALLOW POOLS ARE LEFT BETWEEN THE STONES TO EXPOSE COASTAL MARVELS FOR ALL TO DISCOVER.



SERENE STONES

РОРРУ LABYRINTH

CREATIVE GROUND SPRAYS SOLUTIONS product collection











CREATIVE SOLUTIONS

GROUND SPRAYS

Ground sprays are an essential part of every design: use them alone or to complete a design with dynamic spray patterns. Keep the magic flowing after dark with Glow Effects and Luminaries! SPRAY TÜNNEL 4



SPRAY TUNNEL 8

tunnel

TEAM EFFECT

NOZZLES TO PUSH THE WATER HIGHER!



THEY GO ANYWHERE ...

Visit www.waterplay.com for detailed product information.



GROUP VOLCANO

cause & effect

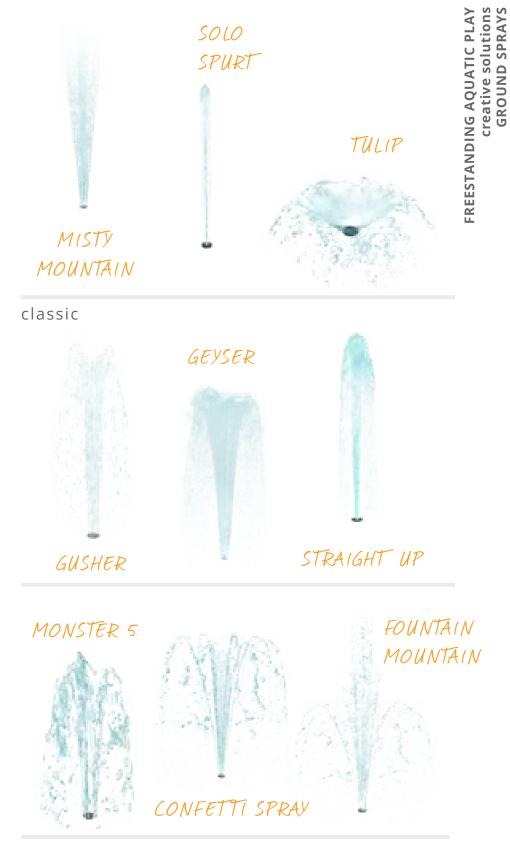
TEAM EFFECT MINI











STOMP, DANCE, puddles!

An exciting take on the traditional ground spray, Puddles bring the fun of rain puddles to the play pad. Designed with a squishy jump pad, this ground spray encourages waterplayers to stomp, dance or hop to create a splashy water effect.



76



PUDDLE 3

JUMP SPLASH DISCOVER

PUDDLE |





FREESTANDING AQUATIC PLAY creative solutions GROUND SPRAYS

GROUND SPRAYS



DOUGHNUT



water fort

STARLET SPRAY

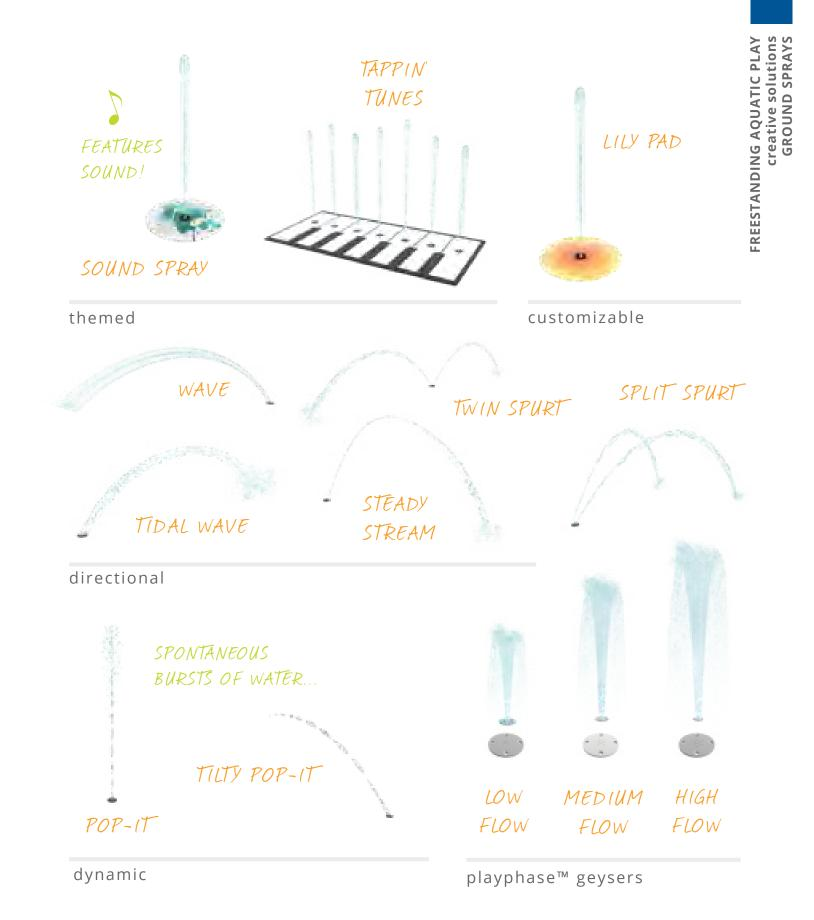
MOP TOP

BUTTERCUP

CHARLOTTES WEB

TOWER SPRAY

multi-directional



LUMINARIES & GLOW EFFECTS

MILLENIA STYLUS PARK CALIFORNIA, USA urban area Extend the hours of usage and create a striking water display that flows from day to night! Luminaries create a multifunctional space that glimmers between play and visual art.



Visit www.waterplay.com for detailed product information.

80



LUMINARIES

Recessed LED lights illuminate integrated ground sprays.

10mg

GLOW EFFECTS

Flush-mounted LED lights illuminate the surrounding water.

CREATIVEDISCOVERY PLAYSOLUTIONScuriosity collection



Visit www.waterplay.com for detailed product information.

82

The Curiosity Collection is designed to spark exploration, wonderment, intrigue and discovery. Children of all ages can move, touch and manipulate the flow using interactive weirs that will exercise their minds and problem solving skills.



creative collection nautical

NEW product

INTRODUCING WATERWAYS

A cascading adventure for inquisitive waterplayers who like to explore the different ways that water moves.

Guide the water into waterfalls and gullies, through spinning weirs and tipping buckets, across sneaky holes and into whirling basins. Waterways offers a new adventure at every turn.

MODULAR DESIGN Build a unique configuration for any space.


EASY INSTALLATION One connection point per feature reduces installation requirements and cost.



waterfalls



DISCOVERY STREAM by ehring



"If you can't go through an obstacle, go around it, Water does."

> Margaret Atwood The Penelopiad

Inspired by nature, designed for fun—the **Discovery Stream** is a modular stream bed packed full of fascinating water weirs that challenge the mind and evoke thoughtful play. Perfect for waterplayers of all ages and abilities. Weirs are also available as stand-alone features for preexisting water beds.













FISH







WET WELLY DUCK WHEEL

discovery stream & weirs

This meandering stream invites gentle hands-on discovery, bubbling sprays that add clusters of excitement.

OCEAN

LITTLE BEND

LONG BEND

SPRING

Visit www.waterplay.com for detailed product information. 87



ACTIVITY TOWERS

Activity Towers are multi-level water play structures that provide captivating visitor experiences for waterplayers of all ages. Perfect for any facility or environment, they adapt to your unique space and can be phased over time for enduring play value.



ENDLESS DESIGN CONFIGURATIONS

With hundreds of Signature Design packages and customization options available, it's easy to **discover** the perfect tower for your unique attraction!

BUILT TO LAST

All stainless steel construction, strong decks and durable coatings.

CLEAR SIGHTLINES

Large translucent panels and strategic elevations promote safe, confident play.

Activity Towers by Waterplay are ADA accessible and ASTM compliant.

90

MAXIMUM PLAY VALUE

Interactive, easy-to-reach play elements and exciting water effects both on and off the structure. Panel splashers, cannons and sprays at multiple levels create exciting adventures for waterplayers of all ages.

INTERCHANGEABLE & MODULAR

Increase attendance and keep visitors coming back for more. Plan for future expansions, newly added features and bigger splash effects with the playCONNECT[™] removable feature mounting system.

EXPAND YOUR ADVENTURE!

PLAN FOR TOMORROW WITH TODAY'S BUDGET

> ...USING OUR UNIVERSAL REMOVABLE FEATURE MOUNTING SYSTEMS!

PLAYCONNECT™



CENTRE POST PLAYPHASE™

91

...UPGRADE THE PLAY VALUE AND ADD THE NEW WATERWAYS FEATURE TO YOUR STRUCTURE!

/isit www.waterplay.com for detailed product information.

PLAY STRUCTURES


SIGNATURE DESIGNS





DISCOVERY SERIES | GRASSLANDS COLLECTION

| SLIDES | 1 |
|----------------|--|
| WATER FEATURES | 6 |
| LENGTH / WIDTH | 14'9" x 11'8" (4.6m x 3.6m) |
| TOTAL HEIGHT | 8'10" (2.5m) |
| ELEVATED AREA | 60ft ² (5.6m ²) |
| APPLICATION | Zero-depth / Pool |



DISCOVERY series

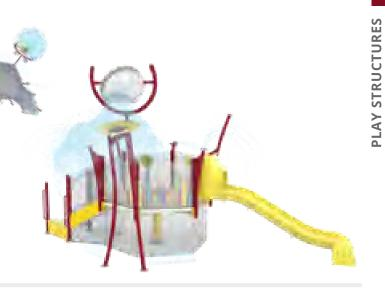
A perfect setting to make new discoveries and engage in immersive play, the Discovery Series Signature Designs fit easily into any project.

- compact footprint
- 2' and 4' (.6m and 1.2m) deck heights invite fun for all ability levels
- Available in all colour and product combinations

Visit www.waterplay.com for detailed product information.

DISCOVERY SERIES 3 KALEIDOSCOPE COLLECTION

| SLIDES | 1 |
|----------------|--|
| WATER FEATURES | 12 |
| LENGTH / WIDTH | 26'10" x 16'8" (8m x 5.1) |
| TOTAL HEIGHT | 14'6" (4.5m) |
| ELEVATED AREA | 70ft ² (6.5m ²) |
| APPLICATION | Zero-depth / Pool |



activity towers SIGNATURE DESIGNS



DISCOVERY SERIES 6 CIRQUE COLLECTION

| SLIDES | 2 |
|----------------|--|
| WATER FEATURES | 10 |
| LENGTH / WIDTH | 35'3" x 24'6" (10.8m x 7.5m) |
| TOTAL HEIGHT | 17'3" (5.3m) |
| ELEVATED AREA | 113ft ² (10.5m ²) |
| APPLICATION | Zero-depth / Pool |





PLEASE CONTACT FOR MORE SIGNATURE DESIGNS & CUSTOM SOLUTIONS 93

PLAY STRUCTURES

SIGNATURE DESIGNS

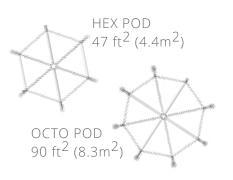
EXPLORATION series

A compact design with an exciting elevation change that takes play to new heights! The Adventure Series Signature Designs feature low, moderate and high action play elements to fulfil the needs of every waterplayer.

- compact, two level footprint
- 2' and 4' (.6m and 1.2m) deck heights invite fun for all ability levels
- Available in all colour and product combinations

Visit www.waterplay.com for detailed product information.

SPACIOUS DECKS





EXPLORATION SERIES 3 CIRQUE COLLECTION

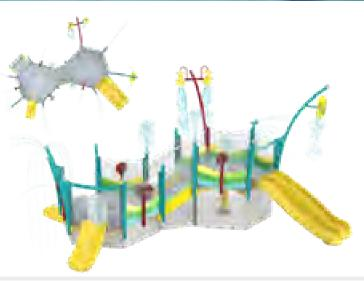
| SLIDES | 2 |
|----------------|--|
| WATER FEATURES | 15 |
| LENGTH / WIDTH | 32'7" x 16'9" (10m x 5.2m) |
| TOTAL HEIGHT | 14'6" (4.5m) |
| ELEVATED AREA | 120ft ² (11.1m ²) |
| APPLICATION | Zero-depth / Pool |





EXPLORATION SERIES 2 KALEIDOSCOPE COLLECTION

| SLIDES | 2 |
|----------------|--|
| WATER FEATURES | 14 |
| LENGTH / WIDTH | 27'8" x 21'8" (8.5m x 6.7m) |
| TOTAL HEIGHT | 13'2" (4m) |
| ELEVATED AREA | 120ft ² (11.1m ²) |
| APPLICATION | Zero-depth / Pool |





EXPLORATION SERIES 5 SURF SPRAY COLLECTION

| SLIDES | 2 |
|----------------|--|
| WATER FEATURES | 17 |
| LENGTH / WIDTH | 35'4" x 23'11" (10.8m x 7m) |
| TOTAL HEIGHT | 17'3" (5.3m) |
| ELEVATED AREA | 163ft ² (15.1m ²) |
| APPLICATION | Zero-depth / Pool |

PLAY STRUCTURES

SIGNATURE DESIGNS

ADVENTURE series

An unforgettable adventure! Wow guests with an engaging play experience that is sure to become the epicentre of any space.

- exciting footprint featuring multiple elevation changes
- towering features and deck heights create excitement and encourage waterplayers to push their abilities
- Available in all colour and product combinations

Visit www.waterplay.com for detailed product information.



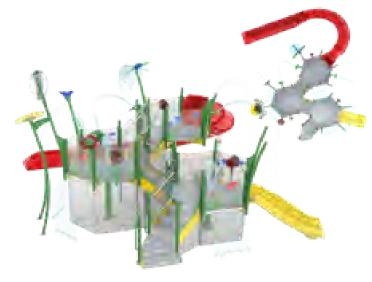
ADVENTURE SERIES TORTUGA HIGH SEAS COLLECTION

| SLIDES | 3 |
|----------------|--|
| WATER FEATURES | 44 |
| LENGTH / WIDTH | 74'7" x 50'10" (22.8m x 15.3m) |
| TOTAL HEIGHT | 19'3" (5.9m) |
| ELEVATED AREA | 323ft ² (30m ²) |
| APPLICATION | Zero-depth / Pool |

ADVENTURE SERIES 5

SHOWN IN THE SHORELINE COLLECTION


| SLIDES | 5 |
|----------------|--|
| WATER FEATURES | 48 |
| LENGTH / WIDTH | 67'7" x 65' (20.6m x 19.8m) |
| TOTAL HEIGHT | 18'6" (5.7m) |
| ELEVATED AREA | 379ft ² (35.2m ²) |
| APPLICATION | Zero-depth / Pool |




ADVENTURE SERIES 3 GRASSLANDS COLLECTION

| SLIDES | 2 |
|----------------|--|
| WATER FEATURES | 17 |
| LENGTH / WIDTH | 44'9" x 36'2" (13.7m x 11m) |
| TOTAL HEIGHT | 16'6" (5.1m) |
| ELEVATED AREA | 120ft ² (17.6m ²) |
| APPLICATION | Zero-depth / Pool |





ACTIVITY TOWERS



"OUR GUESTS LOVE THE NEW FEATURES AND WE ARE EXCITED TO HAVE **UPDATED OUR POOL** WITH SUCH A FUN, CREATIVE STRUCTURE"

> LAURI DANNEMILLER Executive Director for Apex Parks & Recreation District | USA



A stunning facility renovation—the **Apex Recreation Center** in Arvada, Colorado transformed its outdated leisure pool into a multi-level Activity Tower attraction. A **Grasslands** design narrated by lively wildflowers, splashing insects and Tower Soaker re-invigorates the play experience for all ages and energy levels.





GATHERINGS PLAY, SIT, EXPLORE

Perfect your aquatic play space with simple, inclusive amenities. Waterplay's offering of beautifully designed tables, benches and stools compliment Aquatic Play Collections and complete your design narrative.





C R E A T I V E SOLUTIONS

GATHERINGS amenities collection

Floating leaves bring a sense of motion to still spaces, with a table and seating design that's

perfect for playing,

picnicking and relaxing.





Visit www.waterplay.com for detailed product information.

mix and match



Bring the natural beauty of the coast inland. Sea shell shapes and smooth pebbles create unique shoreline gathering places designed for outdoor meals, relaxing and daydreaming.



stools and benches



mix and match

104 Visic www.waterplay.com for deta led product information.



WATER MANAGEMENT SOLUTIONS

Water management is about making the water work for the specific needs of your aquatic play design and the surrounding infrastructure.

With options for every project, Waterplay's tools and systems lead the industry in technology and function. Work with Waterplay to find the best solution for your space.

WATER MANAGEMENT

TOOLS & SYSTEMS


CREATE SUSTAINABLE PLAV SPACES

Knowing what happens with the water is a big part of your project. Work with Waterplay to find the best solution for your space.

TOOLS

ACTIVATORS

Optimize water use and maximize play value through action-reaction play outcomes and sequencing with Waterplay's on demand activators.



RINGMASTER

activators

CLASSIC DRAIN



AVAILABLE COLOURS: BEIGE, GREEN, GREY & BLACK



drains

STAINLESS STEEL DRAIN

ECO

ACTIVATOR

The Eco Activator is

an all-in-one, battery

powered controller, manifold and activator.



AVAILABLE COLOURS: STANDARD WATERPLAY COLOURS

Visit www.waterplay.com for detailed product information.



controller

CONTROLLER Waterplay[®] smartACCESS[™]

Control multiple play spaces from one screen through the intuitive user interface and collect data for analyzing and reporting. Waterplay's smartACCESS connects you to what's happening at your play space anywhere, anytime.

MANIFOLD

Available in 9, 12, and 18 valve configurations to adapt to any project size.



manifolds



kiosks & vaults

ABOVE GRADE KIOSK

For custom site requirements, inquire about our below grade vault options.

* TANKS AVAILABLE UPON REQUEST

SYSTEMS RECIRCULATION

Waterplay's recirculation system functions as a closed water management unit that continually recycles treated water to and from the play space.



TREATMENT SYSTEM | 75 GPM / 284 LPM





TREATMENT SYSTEM 3 300 GPM / 1136 LPM

water management systems

CONTROLLER & MANIFOLD

The smartPLAY[™] Controller & manifold work together to route the water to the play space based on programmed sequences.

TREATMENT AVAILABLE

2

6

1

ACTIVATOR Use the activator to

trigger the controller.

B DRAIN

The drain leads the water away from the play space and filters debris.

4

DIVERTER & STRAINER

The diverter & strainer captures debris and redirects rainwater to reduce overall chemical consumption.

HOLDING TANK

The holding tank contains water on the way to the water management system where the primary chemical disinfection occurs.

6

WATER MANAGEMENT SYSTEM

The recirculation system maintains water quality using advanced water treatment technologies. Water is continuously recycled to and from the play space using this method.



E FLOW THROUGH

Waterplay's flow through water management system drains into the local sanitary or storm drain system. The water is then handled according to local municipal water management strategies.

ACTIVATOR

Use the activator to trigger the controller.

CONTROLLER & MANIFOLD

The smartPLAY[™] Controller & manifold work together to route the water to the play space based on programmed sequences.

DRAIN

The drain leads the water away from the play space and filters debris.

PERCOLATION

Consider a percolation system: water percolates from a below ground containment system and returns to the water table as a part of the natural hydrological cycle.

WATER MANAGEMENT SYSTEM

In a flow through system the water is introduced into the local municipal infrastructure via sanitary or storm drain systems. REPURPOSE

6

6

The water is then reused for agriculture, landscape irrigation and/or ground water recharge.

HOLDING TANK The holding tank contains water on the way to the water management system.

WATER MANAGEMENT SYSTEM

The retain and reuse system filters and disinfects the water as per local regulations. The water is then pushed to the irrigation system.



RETAIN & REUSE

Retain & reuse water management systems capture and repurpose water from the play pad for alternative uses in the community.

TECHNOLOGIES & MATERIALS

At Waterplay, we **CARE** about quality. Our industry-leading materials are carefully selected to ensure safe play experiences that stand the test of time. Our products are made of stainless steel and use some of the most enduring materials in the industry.



playPHASE™

Phase your project, expand your play space and easily retrofit with playPHASE™, a flush-to-grade anchoring system that eliminates the need for toe guards and allows you to start construction early while we finish manufacturing your features.



playCONNECT™

The industry's first modular feature mounting system for activity towers simplifies the installation and reduces the need for cranes. Phase, expand, add, remove or replace features with playCONNECT™ to extend the lifetime of your structure.



ON DEMAND WATER ACTIVATION

Optimize water use and maximize play value with Waterplay's on demand button activators. A perfect solution for reducing water consumption while creating a dynamic play experience. **Push** to start the flow of water.



ACTION ACTIVATORS™

Bring surrounding play features to life by **spinning** the Ringmaster or **twisting** the Whirler. Waterplay's unique Action Activators[™] are the perfect blend of play value and water conservation.



360° ROTATIONAL HUB

Easy movement for all ages and abilities, the 360° rotational hub features continuous and smooth movement for maximum play value.



AQUALUME™

Make a statement in your next design with Waterplay's AquaLume™, an impact resistant and durable polymer that blends colour with water and light for a truly stunning play experience.

smartPLAY[™] CONTROLLER

The controller tells the water what it should do and when to do it. Waterplay's smartPLAY™ Controller works in conjunction with the manifold and water activator to create the perfect play experience for your project.

| Ē | - 11 | |
|---|---|--|
| - | 57501ª | |
| | 1 for france | |
| H | THERE. | |
| - | () () () () () () () () () () | |

smartACCESS™

Waterplay's smartACCESS connects you to what's happening at your play space anywhere, anytime. Manage water for multiple play spaces from one screen through the intuitive user interface and collect data for analyzing and reporting.



SOUND SPRAY TECHNOLOGY

Tune into play with Sound Sprays. Cover the spray nozzle to trigger sounds from the Maestro activator's speaker (required for sound play). Program your feature with selections from our sound library.



CAUSE & EFFECT NOZZLES

Stimulate curiosity and team play in your play space. Interactive ground sprays erupt with a bigger and bigger spray as waterplayers work together to plug and cover the nozzles.

SCHEDULE 10 & 40, 304L STAINLESS STEEL PIPE (316L AVAILABLE) | best performance in all environmentsMIG & TIG WELDS | superior weld strength and finishSUPER DURABLE POWDER COATING | superior chip and fade resistant.TOUGH FINISHES | defense against extreme climates, temperatures, moisture and UV exposure.STAINLESS STEEL HARDWARE | durable and resistantACETAL NOZZLES | durable material that eliminates corrosionWARRANTY | industry leading for structural integrity of stainless steel piping and weldments

PRODUCT INDEX

| PRODUCT | HEIGHT | FLOW | PAGE | DS-STOUT MOUSE | 2 |
|-------------------------|-----------------|-------------------|------|--------------------|------|
| CIRQUE COLLECTI | ON | | | DS-TWO FISH | 2 |
| AQUA-BATIC | 122″ 3108 mm | 6 GPM 23 LPM | 64 | DS-WET WELLY | 3 |
| AQUA-DROP | 132″ 3353 mm | 5 GPM 19 LPM | 64 | GRASSLANDS CO | LLEC |
| AQUA-KNOT | 122" 3108 mm | 10 GPM 38 LPM | 64 | ANETH BLOOM 1 | 32 |
| BATON | 41" 1041 mm | 16 GPM 61 LPM | 65 | ANETH BLOOM 3 | 39 |
| BIG TOP SOAKER | 178″ 4521 mm | 30 GPM 113 LPM | 65 | ANTS 3 | |
| BOINGO (WITH GEYSER) | 21" 533 mm | 6 GPM 23 LPM | 64 | ANTS 5 | |
| CANNON | 58" 1473 mm | 6 GPM 23 LPM | 65 | BLUE BOTTLE | 20 |
| CANNONBALL | 140″ 3564 mm | 8 GPM 30 LPM | 64 | BOTTLE BUD | 2' |
| DJEMBE | 22" 559 mm | 14 GPM 53 LPM | 65 | CHARLOTTE | 3 |
| ENCORE | 132″ 3353 mm | 2 GPM 8 LPM | 64 | CORN POPPY | 32 |
| PARASOL | 105″ 2667 mm | 20 GPM 76 LPM | 64 | CRITTER 1 | 5 |
| PRESTO | 43" 1092 mm | N/A | 65 | CRITTER 2 | 9 |
| RINGLING | 40" 1016 mm | 9 GPM 34 LPM | 65 | DEW DROP | 32 |
| RINGMASTER | 43" 1092 mm | N/A | 65 | FLUTTER | 3 |
| ROUE-CYR | 82" 2083 mm | 10 GPM 38 LPM | 64 | FROG | |
| DISCOVERY STREA | M | | | GECKO | |
| DS-DUCK WHEEL | 21" 531mm | N/A | 87 | GRASS 1 | 29 |
| DS-LITTLE BEND | 9" 229 mm | N/A | 87 | GRASS 2 | 32 |
| DS-LONG BEND | 9″ 229 mm | N/A | 87 | GRASS 3 | 30 |
| DS-OCEAN | 9" 229 mm | N/A | 87 | LADYBUG SOAKER | 4 |
| DS-ONE FISH | 9" 229 mm | N/A | 87 | MORNING GRASS 1 | 29 |
| | | | | | |

| PRODUCT | HEIGHT | FLOW | PAGE |
|--------------------|-----------------|-------------------|------|
| DS-SEA BLOSSOM | 9" 229 mm | N/A | 87 |
| DS-SEA GRASS | 6" 152 mm | N/A | 87 |
| DS-SPRING | 9" 229 mm | 20 GPM 76 LPM | 87 |
| DS-STOUT MOUSE | 8" 211 mm | N/A | 87 |
| DS-TWO FISH | 9" 229 mm | N/A | 87 |
| DS-WET WELLY | 12" 305 mm | N/A | 87 |
| GRASSLANDS COL | LECTION | | |
| ANETH BLOOM 1 | 128" 3251 mm | 10 GPM 38 LPM | 58 |
| ANETH BLOOM 3 | 154" 3912 mm | 20 GPM 76 LPM | 58 |
| ANTS 3 | 0" 0 mm | 3 GPM 11 LPM | 59 |
| ANTS 5 | 0" 0 mm | 5 GPM 19 LPM | 59 |
| BLUE BOTTLE | 105" 2667 mm | 10 GPM 38 LPM | 58 |
| BOTTLE BUD | 86" 2184 mm | 1 GPM 4 LPM | 58 |
| CHARLOTTE | 145" 3683 mm | 10 GPM 38 LPM | 59 |
| CORN POPPY | 127″ 3226 mm | 10 GPM 38 LPM | 58 |
| CRITTER 1 | 23" 584 mm | 2 GPM 8 LPM | 58 |
| CRITTER 2 | 36" 914 mm | 2 GPM 8 LPM | 58 |
| DEW DROP | 128" 3251 mm | 10 GPM 38 LPM | 59 |
| FLUTTER | 147" 3734 mm | 10 GPM 38 LPM | 59 |
| FROG | 0" 0 mm | 3 GPM 11 LPM | 59 |
| GECKO | 0" 0 mm | 4 GPM 15 LPM | 59 |
| GRASS 1 | 117" 2972 mm | N/A | 58 |
| GRASS 2 | 128" 3251 mm | N/A | 58 |
| GRASS 3 | 145" 3683 mm | N/A | 58 |
| LADYBUG SOAKER | 186" 4724 mm | 30 GPM 113 LPM | 59 |
| MORNING GRASS 1 | 117" 2972 mm | 3 GPM 11 LPM | 58 |

| PRODUCT | HEIGHT | FLOW | PAGE |
|---------------------------|-----------------|-------------------|------|
| MORNING GRASS 2 | 128″ 3251 mm | 3 GPM 11 LPM | 58 |
| MORNING GRASS 3 | 145″ 3683 mm | 3 GPM 11 LPM | 58 |
| POPPY BUD | 61" 1549 mm | 1 GPM 5 LPM | 58 |
| SNAKE | 0" 0 mm | 5 GPM 19 LPM | 59 |
| SPARX | 139" 3531 mm | 15 GPM 57 LPM | 59 |
| SPROUT | 43" 1092 mm | N/A | 59 |
| GROUND SPRAYS | | | |
| BUTTERCUP | 0" 0 mm | 9 GPM 34 LPM | 78 |
| CHARLOTTE'S WEB | 0" 0 mm | 7 GPM 26 LPM | 78 |
| CONFETTI SPRAY | 0" 0 mm | 6 GPM 23 LPM | 75 |
| DOUGHNUT | 0" 0 mm | 48 GPM 182 LPM | 78 |
| FOUNTAIN MOUNTAIN | 0" 0 mm | 13 GPM 49 LPM | 75 |
| GEYSER | 0" 0 mm | 6 GPM 23 LPM | 75 |
| GROUP VOLCANO | 0" 0 mm | 15 GPM 57 LPM | 74 |
| GUSHER | 0" 0 mm | 20 GPM 76 LPM | 75 |
| LILY PAD (SPRAY COVER) | 0" 0 mm | N/A | 79 |
| MISTY MOUNTAIN | 0" 0 mm | 1 GPM 4 LPM | 75 |
| MONSTER 5 | 0" 0 mm | 32 GPM 121 LPM | 75 |
| МОР ТОР | 0" 0 mm | 12 GPM 45 LPM | 78 |
| POP IT | 0" 0 mm | 1 GPM 4 LPM | 79 |
| PUDDLES 1 | 0" 0 mm | 5 GPM 19 LPM | 77 |
| PUDDLES 2 | 0" 0 mm | 5 GPM 19 LPM | 77 |
| PUDDLES 3 | 0" 0 mm | 5 GPM 19 LPM | 77 |
| SOLO SPURT | 0" 0 mm | 2 GPM 8 LPM | 75 |
| SOUND SPRAY | 0" 0 mm | 12 GPM 45 LPM | 79 |
| SPLIT SPURT | 0" 0 mm | 4 GPM 15 LPM | 79 |

| PRODUCT | HEIGHT | FLOW | PAGE | PRODUCT | HEIGHT | FLOW | PAGE | PRODUCT | HEIGHT | FLOW | PAGE | FONS |
|-----------------------|-----------------|-------------------|------|-------------------------|-----------------|------------------|------|----------------------|-----------------|------------------|------|-------------------------|
| SPRAY TUNNEL 4 | 0" 0 mm | 24 GPM 91 LPM | 74 | SNEAKY SPIN SOAKER 2 | 129" 3277 mm | 14 GPM 53 LPM | 32 | WAVY WAND | 146" 3708 mm | 6 GPM 23 LPM | 22 | T INF ution |
| SPRAY TUNNEL 8 | 0" 0 mm | 48 GPM 182 LPM | 74 | SOUND SPRAY | 0" 0 mm | 12 GPM 45 LPM | 33 | NATURE COLLEC | | OOD | | UC sol |
| STARLET | 0" 0 mm | 7 GPM 26 LPM | 78 | TAPPIN' TUNES | 0" 0 mm | 8 GPM 30 LPM | 33 | CATERSPILLER | 106" 2694 mm | 5 GPM 19 LPM | 36 | PROD rplay sPECIF |
| STEADY STREAM | 0" 0 mm | 2 GPM 8 LPM | 79 | U.S.O. | 24" 610 mm | 10 GPM 38 LPM | 33 | CAT TAIL | 127″ 3226 mm | 6 GPM 23 LPM | 36 | & at |
| STRAIGHT UP | 0" 0 mm | 6 GPM 23 LPM | 75 | WAVY WAND | 146" 3708 mm | 6 GPM 23 LPM | 32 | DAISY MAE | 118" 2997 mm | 3 GPM 12 LPM | 37 | w INDEX |
| TAPPIN' TUNES | 0" 0 mm | 8 GPM 30 LPM | 79 | KALEIDOSCOPE C | OLLECTION | | | DAISY MAE WINDY | 128″ 3251 mm | 3 GPM 12 LPM | 37 | = |
| TEAM EFFECT | 0" 0 mm | 15 GPM 57 LPM | 74 | ARCHIE | 89" 2261 mm | 5 GPM 19 LPM | 23 | FUN-BRELLA | 37" 940 mm | 16 GPM 61 LPM | 37 | |
| TEAM EFFECT (MINI) | 0" 0 mm | 15 GPM 57 LPM | 74 | CANDY CANE | 108" 2743 mm | 5 GPM 19 LPM | 22 | FUN-GUY | 25" 635 mm | 5 GPM 19 LPM | 37 | |
| TIDAL WAVE | 0" 0 mm | 20 GPM 76 LPM | 79 | CURVY CANE | 131″ 3327 mm | 6 GPM 23 LPM | 22 | LEAFLET | 108" 2743 mm | 25 GPM 95 LPM | 36 | |
| TILTY POP-IT | 0" 0 mm | 1 GPM 4 LPM | 79 | FROGGIE-O | 88" 2235 mm | 6 GPM 23 LPM | 23 | PAPILLON | 94" 2388 mm | 8 GPM 29 LPM | 36 | |
| TOWER SPRAY | 0" 0 mm | 8 GPM 30 LPM | 78 | FUN-GUY | 25" 635 mm | 5 GPM 19 LPM | 23 | POWER POST | 42" 1067 mm | N/A | 36 | |
| TULIP | 0" 0 mm | 15 GPM 53 LPM | 75 | HULA POST | 113″ 2870 mm | 10 GPM 38 LPM | 22 | RAIN CAP | 108″ 2743 mm | 5 GPM 19 LPM | 36 | |
| TWIN SPURT | 0" 0 mm | 4 GPM 14 LPM | 79 | MAGNIF-EYE | 35" 889 mm | 4 GPM 14 LPM | 23 | RAIN FOREST | 140" 3556 mm | 6 GPM 23 LPM | 36 | |
| WAVE | 0" 0 mm | 6 GPM 23 LPM | 79 | MIST STICK | 51" 1295 mm | 6 GPM 23 LPM | 23 | TRILLI LILY | 129″ 3277 mm | 3 GPM 12 LPM | 37 | |
| JAMSESSIONS CC | LLECTION | | | MISTY TWISTY | 47" 1189 mm | 3 GPM 11 LPM | 23 | TRILLI LILY WINDY | 118" 2997 mm | 3 GPM 12 LPM | 37 | |
| AQUA ARCH | 64" 1626 mm | 6 GPM 23 LPM | 32 | O-RIGINAL | 120" 3048" | 6 GPM 23 LPM | 23 | WATERLEAF | 109" 2769 mm | 12 GPM 45 LPM | 36 | |
| COOLTRANE | 130" 3302 mm | 4 GPM 15 LPM | 32 | POLKA DOT SPRAY | 0" 0 mm | 4 GPM 15 LPM | 22 | WIGGLY | 34" 864 mm | 3 GPM 12 LPM | 37 | |
| COSMIC CANNON | 37" 940 mm | 6 GPM 23 LPM | 33 | POWER POST | 42" 1067 mm | N/A | 22 | WIGGLY JR. | 30" 762 mm | 3 GPM 12 LPM | 37 | |
| DIZZY | 129" 3277 mm | 4 GPM 15 LPM | 32 | RAINBOW DOME | 64" 1626 mm | 12 GPM 45 LPM | 23 | WIGGLY SR. | 37" 940 mm | 3 GPM 12 LPM | 37 | |
| FUN-BRELLA | 37" 940 mm | 16 GPM 61 LPM | 33 | SNEAKY SOAKER 3 | 134" 3404 mm | 25 GPM 95 LPM | 22 | NATURE COLLEC | TION • RANCH | & JUNGLE | | |
| MAESTRO | 41" 1141 mm | N/A | 33 | SNEAKY SPIN SOAKER 2 | 129" 3277 mm | 14 GPM 53 LPM | 22 | CHARGER | 105″ 2667 mm | 9 GPM 34 LPM | 38 | |
| MAGNIF-EYE | 35" 889 mm | 4 GPM 15 LPM | 33 | SPIN-A-ROO | 109" 2769 mm | 4 GPM 15 LPM | 22 | GEROME | 132" 3353 mm | 9 GPM 34 LPM | 39 | |
| MISTY TWISTY | 47" 1189 mm | 3 GPM 12 LPM | 33 | SPIN SPLASHER | 129" 3277 mm | 2 GPM 8 LPM | 22 | POLY PALM | 118" 2997 mm | 3 GPM 11 LPM | 39 | |
| POPS | 133" 3378 mm | 4 GPM 15 LPM | 32 | SPINNY SQUIRT | 22" 559 mm | 3 GPM 12 LPM | 23 | POLY PALM 5 | 123" 3139 mm | 3 GPM 11 LPM | 39 | |
| RAINBOW | 64" 1626 mm | 24 GPM 91 LPM | 32 | SPLASH BLASTER | 35" 889 mm | 4 GPM 15 LPM | 22 | POLY PALM WINDY | 129" 3285 mm | 3 GPM 11 LPM | 39 | |
| SNEAKY SOAKER 3 | 134" 3404 mm | 25 GPM 95 LPM | 32 | SPIRAL TUNNEL | 79" 2007 mm | 24 GPM 91 LPM | 23 | WATER TOWER | 133" 3378 mm | 13 GPM 49 LPM | 38 | |
| | | | | | | | | | | | | |

| PRODUCT | HEIGHT | FLOW | PAGE | PRODUCT | HEIGH |
|---------------------|-----------------|------------------|------|-------------------------|----------------|
| NAUTICAL COLL | ECTION • HIGH | SEAS | | SOLIS 24 | 24" 610 mr |
| ANCHORS AWAY | 133" 3378 mm | 6 GPM 23 LPM | 45 | SOLIS 36 | 36" 914 mr |
| BLUE WHALE BODY | 79" 3378 mm | 15 GPM 53 LPM | 44 | SURF BOARD | 90" 2286 m |
| CALYPSO | 37″ 940 mm | 18 GPM 68 LPM | 44 | SURF CANNON | 43" 1092 m |
| CARRONADE | 38" 965 mm | 6 GPM 23 LPM | 45 | PLAY CLUSTERS | - VOYAGES |
| CROW'S NEST | 162" 4115 mm | 8 GPM 30 LPM | 44 | PLEASE CONTAC | T FOR SPE |
| CYCLONE | 38" 965 mm | 16 GPM 61 LPM | 45 | PLAY PALS | |
| FISHIN' POLE | 141" 3581 mm | 5 GPM 19 LPM | 45 | CYCLONE | 38" 965 m |
| FUN-BRELLA | 37" 940 mm | 16 GPM 61 LPM | 45 | FUN-BRELLA | 37" 940 m |
| MAGNIF-EYE | 35" 889 mm | 4 GPM 14 LPM | 45 | FUN-GUY | 25" 635 m |
| OCTOPUS | 30" 762 mm | 15 GPM 57 LPM | 44 | HELICES | 133" 3378 m |
| PERRY SCOPE | 104" 2642 mm | 6 GPM 23 LPM | 45 | MEGA SOAKER | 208″ 5273 m |
| OGOPOGO | 101" 2565 mm | 10 GPM 38 LPM | 44 | MISTY TWISTY | 47" 1189 m |
| OGO (HEAD ONLY) | 101" 2565 mm | 10 GPM 38 LPM | 44 | O-RIGINAL | 120″ 3048 |
| POLY PALM | 118" 2997 mm | 3 GPM 11 LPM | 45 | POWER POST | 42″ 1067 m |
| POLY PALM 5 | 123" 3139 mm | 3 GPM 11 LPM | 45 | SNEAKY SOAKER 2 | 134" 3404 m |
| POLY PALM COCO | 123" 3136 mm | 3 GPM 11 LPM | 45 | SNEAKY SOAKER 3 | 134" 3404 m |
| POLY PALM WINDY | 129" 3285 mm | 3 GPM 11 LPM | 45 | SNEAKY SPIN SOAKER 2 | 129″ 3277 m |
| POWER POST | 42″ 1067 mm | N/A | 44 | SNEAKY SPIN SOAKER 3 | 129″ 3277 m |
| SAIL AWAY 1 | 162" 4115 mm | 4 GPM 15 LPM | 45 | SPINNY SQUIRT | 22" 559 m |
| SAIL AWAY 2 | 162" 4115 mm | 5 GPM 19 LPM | 45 | SPIRAL TUNNEL | 79″ 2007 m |
| SAIL AWAY SPIN 1 | 162" 4115 mm | 4 GPM 15 LPM | 45 | SPLASH BLASTER | 35" 889 LP |
| SAIL AWAY SPIN 2 | 162" 4115 mm | 6 GPM 23 LPM | 45 | TEAM BLASTER | 37" 940 m |
| WHALE TAIL | 101″ 2565 mm | 12 GPM 45 LPM | 44 | U.S.O | 24" 610 m |
| NAUTICAL COLL | ECTION • SURF | SPRAY | | WATER-O | 79" 2007 m |
| RAIN CAP | 108" 2743 mm | 5 GPM 19 LPM | 48 | REVOLUTIONS C | OLLECTIO |

| PRODUCT | HEIGHT | FLOW | PAGE |
|----------------------|-----------------|-------------------|------|
| BLOOMIN' SOAKER 1 | 106" 3692 mm | 15 GPM 57 LPM | 27 |
| BLOOMIN' SOAKER 2 | 124″ 3150 mm | 30 GPM 114 LPM | 27 |
| FUN-BRELLA | 37" 940 mm | 16 GPM 61 LPM | 26 |
| HELICES | 133" 3378 mm | 2 GPM 8 LPM | 27 |
| MEGA SOAKER | 213" 5410 mm | 50 GPM 190 LPM | 26 |
| POWER POST | 42" 1067 mm | N/A | 27 |
| SOLIS 24 | 24" 610 mm | 6 GPM 23 LPM | 26 |
| SOLIS 36 | 36" 914 mm | 6 GPM 23 LPM | 26 |
| SPIN SPRAY 1 | 80" 2032 mm | 3 GPM 11 LPM | 27 |
| SPIN SPRAY 2 | 101" 2565 mm | 3 GPM 11 LPM | 27 |
| SPINNY SQUIRT | 22" 559 mm | 3 GPM 11 LPM | 26 |
| SPLASH BLASTER | 35" 889 mm | 4 GPM 15 LPM | 26 |
| SPIRAL TUNNEL | 79" 2007 mm | 24 GPM 91 LPM | 27 |
| TEAM BLASTER | 37" 940 mm | 8 GPM 30 LPM | 26 |
| TWIST N' SPILL 1 | 139" 3531 mm | 8 GPM 30 LPM | 27 |
| TWIST N' SPILL 2 | 139" 3531 mm | 16 GPM 61 LPM | 27 |
| WATER-O | 79" 2007 mm | 6 GPM 23 LPM | 27 |
| U.S.O. | 24" 610 mm | 10 GPM 38 LPM | 26 |
| SHORELINE COLL | ECTION | | |
| BEACH BALL SOAKER | 163" 4150 mm | 30 GPM 113 LPM | 54 |
| BUOY SPRAY | 0" 0 mm | 12 GPM 45 LPM | 55 |
| CERITH SPRAY | 0" 0 mm | 12 GPM 45 LPM | 55 |
| CLAMSHELL SPRAY | 0" 0 mm | 12 GPM 45 LPM | 55 |
| KITE | 144" 3657 mm | 4 GPM 15 LPM | 54 |
| MARRAM GRASS | 119" 3029 mm | 6 GPM 23 LPM | 55 |
| MOONSNAIL SPRAY | 0" 0 mm | 12 GPM 45 LPM | 55 |

FLOW

6 GPM

23 LPM 6 GPM

23 LPM

4 GPM

14 LPM 1 GPM

4 LPM

16 GPM

61 LPM 16 GPM

61 LPM 5 GPM

19 LPM

2 GPM

8 LPM 50 GPM

190 LPM 3 GPM

11 LPM 6 GPM

23 LPM

17 GPM

64 LPM 25 GPM

95 LPM 14 GPM

53 LPM 25 GPM

95 LPM 3 GPM

11 LPM 24 GPM

91 LPM 4 GPM

15 LPM 8 GPM

30 LPM 10 GPM

38 LPM 6 GPM

23 LPM

PAGE

48

48

48

48

50

69

69

69

68

68

69

69

68

68

68

68

68

69

69

68

68

69

69

116 Visit www.waterplay.com for detailed product information.

| PRODUCT | HEIGHT | FLOW | PAGE | PRODUCT | HEIGHT | FLOW | PAGE | PRODUCT | HEIGHT | FLOW | PAGE | FO |
|---------------------|-----------------|------------------|------|--------------|-----------------|-----------------|------|---------------|---------------|-----------------|------|---------------|
| SEAGULL | 122" 3106 mm | 5 GPM 19 LPM | 55 | WINDSOCK | 126" 3204 mm | 4 GPM 15 LPM | 54 | SURF STONE 2 | 11" 279 mm | 5 GPM 19 LPM | 70 | utio |
| STARFISH SPRAY | 0" 0 mm | 12 GPM 45 LPM | 55 | STONES | | | | SURF STONE 3 | 10" 254 mm | 5 GPM 19 LPM | 70 | DUC' |
| TURTLE SPRAY | 0" 0 mm | 12 GPM 45 LPM | 55 | SAND STONE 1 | 24" 610 mm | N/A | 70 | WATERWAYS | | | | PRO rpla |
| TURTLE TOT SPRAY | 0" 0 mm | 12 GPM 45 LPM | 55 | SAND STONE 2 | 11" 279 mm | N/A | 70 | PLEASE CONTAC | T FOR SPECS | | 85 | wate v o c |
| WATER FLOWER | 105″ 2663 mm | 10 GPM 38 LPM | 54 | SAND STONE 3 | 12" 305 mm | N/A | 70 | | | | | |
| WHIRLER | 31″ 782 mm | N/A | 54 | SURF STONE 1 | 10" 254 mm | 5 GPM 19 LPM | 70 | | | | | |



Due to our commitment to continuous improvement and innovation, Waterplay Solutions Corp.[®] reserves the right to change product specifications without notice. Where dimensions or performance criteria are critical, please contact us for the latest product information. Photos displayed may not be representative of current design. The products, designs and photographs contained in this catalogue are protected by international copyright and other laws 2018. Waterplay is a registered trademark of Kinderplay Designs Incorporated and is used under license. Copyright © 2019 Waterplay[®] Solutions Corp. All Rights Reserved.



With over 30 years of industry experience, Waterplay has helped shaped thousands of aquatic play spaces around the world. Quality, tireless dedication to innovation and unmatched customer service are what set us apart from our competitors. Contact us today to experience #theWaterplayDifference.

1.800.590.5552 (USA & CAN) | +1 (250) 712.3393 (INTL)

Visit www.waterplay.com today and be a part of our social network:



www.waterplay.com

AFRICA | ASIA | AUSTRALIA | EUROPE | NORTH AMERICA | SOUTH AMERICA





ADVANCED PLANNING TOOLS

Discover *WATERPLAV INTERACTIVE*. Exclusive to Waterplay, this cutting-edge project building application is complete with rendering capabilities and product documentation, giving you the ability to create anytime.

Visit www.waterplay.com to get started on your next project today.

Copyright © 2018/2019 Waterplay® Solutions Corp. All Rights Reserved.

WOMEN OWNED