

AQUATIC PLAY COLLECTIONS product + inspiration

### connecting the world through play.



DISCOVERY PARKS | BYRON BAY australia



The joy of play brings people together and makes the planet more livable and socially just. With thousands of installations across the world, Waterplay is excited to be a part of the movement toward a healthier, happier, global community by offering innovative aquatic play solutions designed for developing minds, thrill seekers, budding explorers and the young at heart.















HOUSING DEVELOPMENTS

AQUATIC SOLUTIONS FOR:

entertainment centres water parks

URBAN SPACES

HOLIDAY PARKS AQUATIC FACILITIES

community parks

**HOTELS & RESORTS** 





THE QUARRY shewsbury, united kingdom

## contents

creative collections

ehring 06-21 urban 22-29 themed 30-45 classic 46-49



play pals

50



ground sprays

52

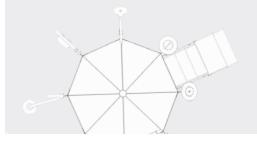
water management solutions

66

inspiration 72 technologies & materials 76 product specs 78 luminaries & glow effects

58

activity towers



60

#### amenities



seating & tables

68

## AQUATIC PLAY

Waterplay's aquatic play collections are comprised of freestanding play elements designed to adapt to any play environment.








ehring

#### C R E A T I V E COLLECTION

#### CIRQUE

The Cirque Collection is designed for collaborative fun. Push, spin, plug and take aim. This troupe of whimsical and looping play features delights waterplayers with a spectacular water show for all ages.









DREAM. DESIGN. DELIVER.





#### THE EHRING COLLECTIONS

A product design collaboration with Markus Ehring, world-renowned public space designer, the Ehring Collections by Waterplay are the perfect balance of play value, beauty, form and function.



URBAN SPACE

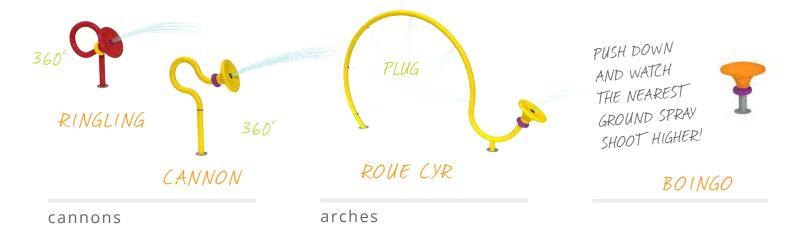
#### CIRQUE

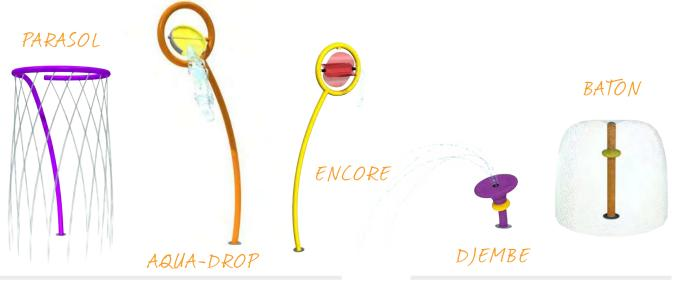


soakers & sprays









small splashes







PRESTO



SPIN



RINGMASTER

SPIN THE RINGMASTER TO ACTIVATE SURROUNDING WATER:)

BIG TOP SOAKER

activators

Visit www.waterplay.com for detailed product information.

ehring

# C R E A T I V E COLLECTION

#### GRASSLANDS

COLOURS















COMMUNITY PARK

DREAM. DESIGN. DELIVER.

Tall blades of grass, whimsical wildflowers, smooth stones and friendly creatures, the Grasslands Collection brings the wonder and beauty of nature to the play pad.





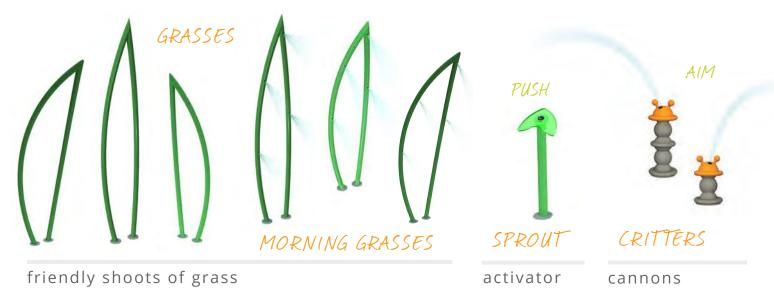







# GRASSLANDS











big splash

crawling ground sprays




whimsical wildflowers

Visit www.waterplay.com for detailed product information.



FIND YOUR WAY THROUGH SHOWERING POPPIES, TALL GRASSES, GIANT DEW DROPS AND A SHIMMERING STREAM FULL OF FISH AT PRAIRIE WINDS PARK. THIS NATURE-INSPIRED AQUATIC PLAY SPACE PROVIDES FAMILIES IN CALGARY, ALBERTA WITH WATER PLAY FUN THROUGHOUT THE SUMMER SEASON. THE MODERN, ECO-FRIENDLY DESIGN CREATES AN ATTRACTIVE PUBLIC SPACE WHERE THE COMMUNITY CAN GATHER, RELAX AND CONNECT THROUGH PLAY.









ehring

# C R E A T I V E COLLECTION

#### SHORELINE

COLOURS












URBAN SPACE

DREAM. DESIGN. DELIVER.







See pages 12 & 13 for Grasslands Collection.

The scenic beauty of the Grasslands Collection gradually meets the soothing ocean in the Shoreline Collection.

Designed for exploration, soaring water effects and big splashes, Shoreline guides waterplayers from the grassy meadows and into a tidal zone of sneaky sea shells, curious gulls and dancing kites.

Visit www.waterplay.com for detailed product information.

#### **SHORELINE**













big splash







ground sprays


## DISCOVERY STREAM



#### DISCOVERY STREAM















FISH

SEA GRASS

SEA BLOSSOM

STOUT

WET WELLY DUCK WHEEL

Inspired by nature, designed for fun—the Discovery Stream is a modular stream bed packed full of fascinating water weirs that challenge the mind and evoke thoughtful play. Perfect for waterplayers of all ages and abilities.

Weirs are also available as stand-alone features for pre-existing water beds.


discovery stream & weirs



#### **STONES**



Delight the senses with Surf Stones. Inspired by the smooth pebbles of a shoreline, these giant stones provide a calm space for kids to rest, relax and explore gentle water effects. Surf Stones are available in three unique spray patterns and feature a sand-blasted surface for safe play.



serene stones

Visit www.waterplay.com for detailed product information.

urban

## C R E A T I V E COLLECTION

## REVOLUTIONS

The Revolutions Collection was designed on an axis. Featuring smooth lines, 360° revolutions, spirals and spheres, this stunning group of products and colours unites play with a contemporary design aesthetic.















DREAM. DESIGN. DELIVER.







#### **REVOLUTIONS**





big splashes

soakers & sprays





arches



cannons










Visit www.waterplay.com for detailed product information.

#### CREATIVE COLLECTION

#### JAMSESSIONS

AQUATIC CENTRE



DREAM. DESIGN. DELIVER.

Everyone's a musician with the JamSessions Collection. Dance under the spilling bells, plug the nozzles of the Tuney Tube to create sounds, or compose your next big hit on the keys of the Tappin' Tunes.



#### **JAMSESSIONS**



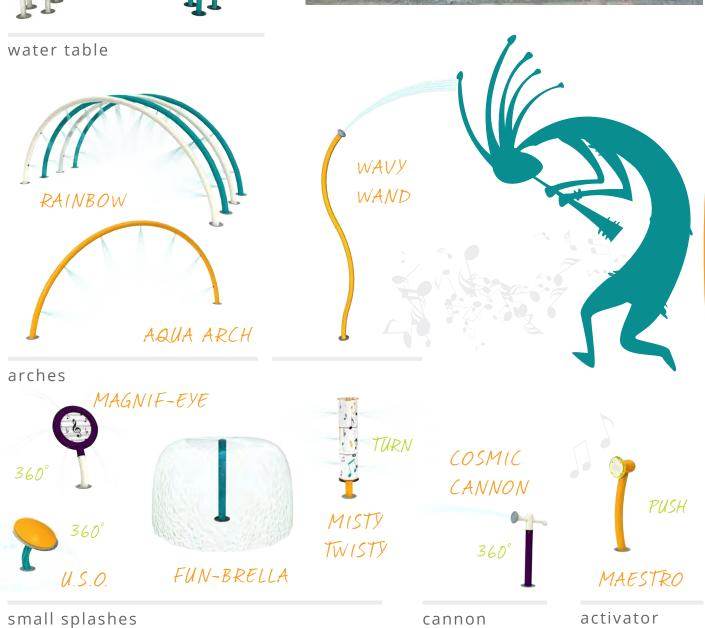
sound



soakers & sprays







Visit www.waterplay.com for detailed product information.

themed

#### C R E A T I V E COLLECTION

#### NATURE

Get back to the basics with the Nature Collection. Giant raining leaves, trees, flowers, spraying cat tails and grass-inspired water cannons designed to peak the imagination of all waterplayers, young and experienced.









DREAM. DESIGN. DELIVER.


COLOURS





COMMUNITY PARK





fauna



small splashes







flora

Visit www.waterplay.com for detailed product information.

REFRESH AND RECHARGE BY INDULGING
YOUR SENSES IN THE TRANQUILLITY OF
FLOWING WATER. A LUSH CANOPY OF
WATERLEAVES BRINGS THE BEAUTY OF
THE RAINFOREST CLOSE TO HOME AT
WOODHAVEN CONDOMINIUMS. THE SLEEK
ARCHITECTURAL DESIGN OF THESE PLAY
FEATURES PERFECTLY FITS THIS MODERN,
FORWARD THINKING HOUSING PROJECT.











#### additional themes

Our Nature Collection is adaptable. Use the Ranch and Jungle themed products to build onto the Wildwood Collection and tell a story that's not only unique, but full of themed fun!

See pages 32 & 33 for Wildwood Collection.



ranch & jungle





RANCH

COLOURS















ranch theme















jungle theme

COLOURS









themed

## C R E A T I V E COLLECTION

### NAUTICAL

COLOURS



HOTEL & RESORT



DREAM. DESIGN. DELIVER.

Escape to the high seas. The Nautical Collection is sure to unleash adventure and courage in waterplayers of all ages and abilities. Brave the open water on the H.M.S. Waterplay, spray the nearest pirate or play with the friendly octopus... just make sure to bring your towel as there's no dry land in sight!





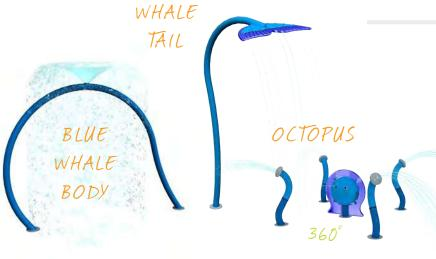




### NAUTICAL

high seas










small splashes






soakers & sprays



INSPIRED BY DURBAN'S SUBTROPICAL BEACHES, THE GO WILD WATER PARK AT THE WAVE HOUSE ENTERTAINMENT CENTRE BRINGS SAND AND SURF TO THE BIG CITY. LOCATED IN THE GATEWAY THEATRE OF SHOPPING, THE SPACE TAKES KIDS AND FAMILIES ON A COOL ADVENTURE. SET SAIL ON A MAGNIFICENT PIRATE SHIP, NAVIGATE TIDAL WAVES FROM THE MEGA SOAKER OR CHILL OUT UNDER SHOWERING PALM TREES. BUT WATCH FOR SPRAYING TENTACLES-A GIANT SEA MONSTER LURKS!

#### GO WILD WATER PARK

south africa











## NAUTICAL

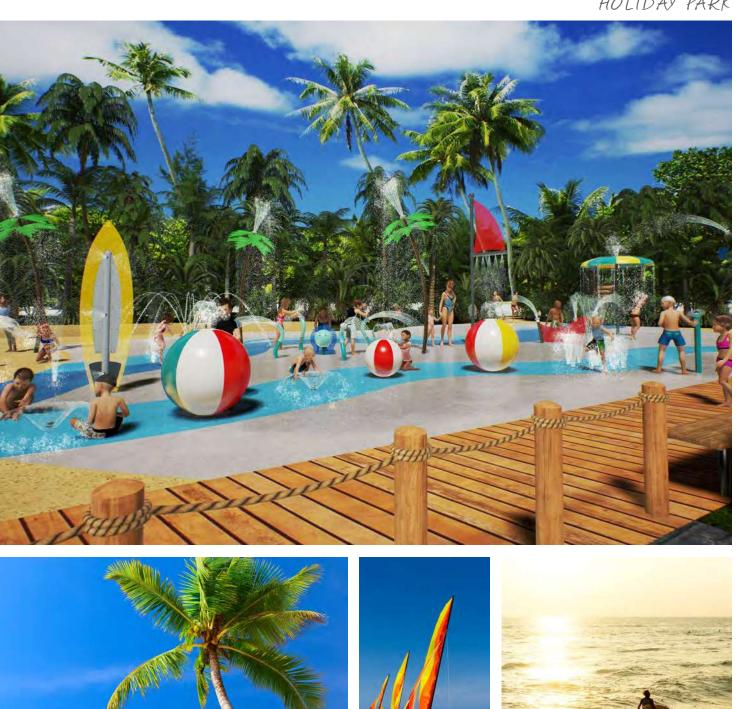
#### additional themes

The Surf Spray Collection perfectly embodies the serenity and playfulness of the beach. Use these features together with the High Seas Collection to slow down your nautical adventure and create a Zen play space full of surf, sun and fun.









Visit www.waterplay.com for detailed product information.

classic

### C R E A T I V E COLLECTION

### KALEIDOSCOPE



DREAM. DESIGN. DELIVER.

A child's imagination is full of bright colours and fun shapes. The Kaleidoscope Collection takes waterplayers on an action-packed, playful adventure through a real life wonderland of discovery.

COMMUNITY PARK



#### **KALEIDOSCOPE**

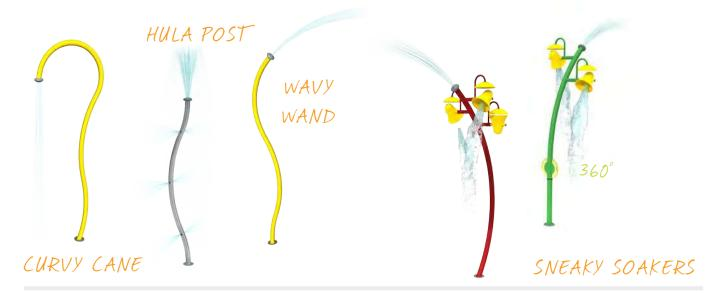








small splashes



soakers & sprays




arches

### PLAY PALS





big splashes







small splashes









arches

DREAM. DESIGN. DELIVER.

Some features are designed to be adaptable. Play Pals are features that will complement any collection or space design.







### GROUND SPRAYS



TEAM EFFECT



GROUP VOLCANO

#### TEAM EFFECT MINI



COVER THE NOZZLES TO PUSH THE WATER HIGHER!

cause & effect







WAVE

TWIN SPURT

TIDAL WAVE

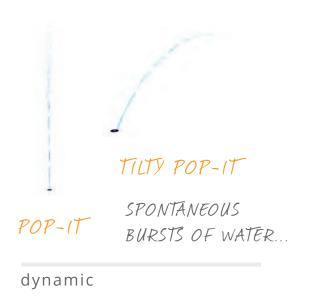
STEADY STREAM

directional





tunnel customizable



#### THEY GO ANYWHERE ...

Complete your design with different spray effects, create a design using only ground sprays or combine them with Glow Effects and Luminaries for a multi-functional space.

Ground sprays are an essential part of every design.







## stomp, dance, hop with



DREAM. DESIGN. DELIVER.

### PUDDLES!



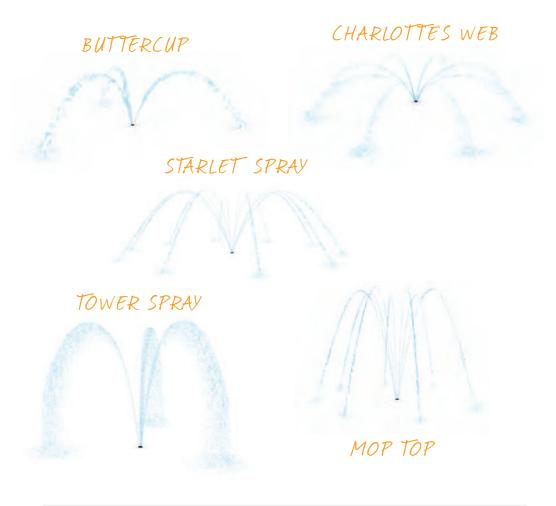






puddles

An exciting take on the traditional ground spray, Puddles bring the fun of rain puddles to the play pad. Designed with a squishy jump pad, this ground spray encourages waterplayers to stomp, dance or hop to create a splashy water effect.















COVER THE NOZZLES TO TRIGGER SOUND:)



SOUND SPRAY

sound



## LUMINARIES & GLOW EFFECTS

Create a multi-functional space for play and visual beauty.



FLUSH-MOUNTED LED LIGHTS ILLUMINATE SURROUNDING WATER



GLOW EFFECTS



RECESSED LED LIGHTS
ILLUMINATE INTEGRATED
GROUND SPRAY.

LUMINARIES

luminaries & glow effects








THIS COMMUNITY SPLASH PAD CREATES A BEAUTIFUL WATER DISPLAY THAT FLOWS FROM DAY TO NIGHT.

WATERPLAY'S LED LUMINARY GROUND SPRAYS CAN BE PROGRAMMED FOR A CHOREOGRAPHED LIGHT SHOW,

BEHIND THE SCENES, A STATE OF THE ART WATER TREATMENT SYSTEM ALLOWS CITY STAFF TO REMOTELY

MONITOR THE SPACE FOR A FLAWLESS PERFORMANCE.



Activity Towers create a burst of excitement at the heart of your play space. Spacious play decks, water slides and interactive features build a world of fun that flows on and beyond your structure. From a bustling community aquatic centre to a five-star resort destination, activity towers fit almost any space and budget, creating endless ways to play.



### ACTIVITY TOWERS

TAKE YOUR AQUATIC SPACE TO A WHOLE NEW LEVEL.

#### COMPATIBLE DESIGN

Compatible with zero-depth, wading pools and sloped entry. The Activity Tower can be installed on multiple types of surfaces and is ADA and ASTM compliant.

#### BUILT TO LAST

Stainless steel construction, strong decks and durable coatings make the structures a lasting flagship play element in your next aquatic project.

#### HYDRAULIC OPTIONS

The Activity Tower, with an integrated manifold, allows you to design to the hydraulic requirements of your project - high, low or somewhere in the middle.

#### SIMPLE INSTALLATION

The playCONNECT™ feature mounting system makes the Activity Tower easy to install, phase, expand, maintain and retrofit.

#### playCONNECT™

The industry's first modular feature mounting system, playCONNECT™ delivers the perfect solution at each stage of your project. Phase your installation to meet timelines, add, remove or replace features, control flow rates and extend the overall lifetime of your structure .



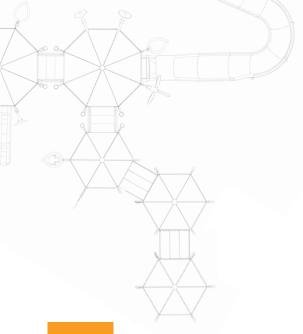
### ACTIVITY TOWERS

### nurture creativity with

### **ENDLESS WAYS TO PLAY**

Modular play structures build layers of excitement to deliver unique narratives for any design, space or budget.


















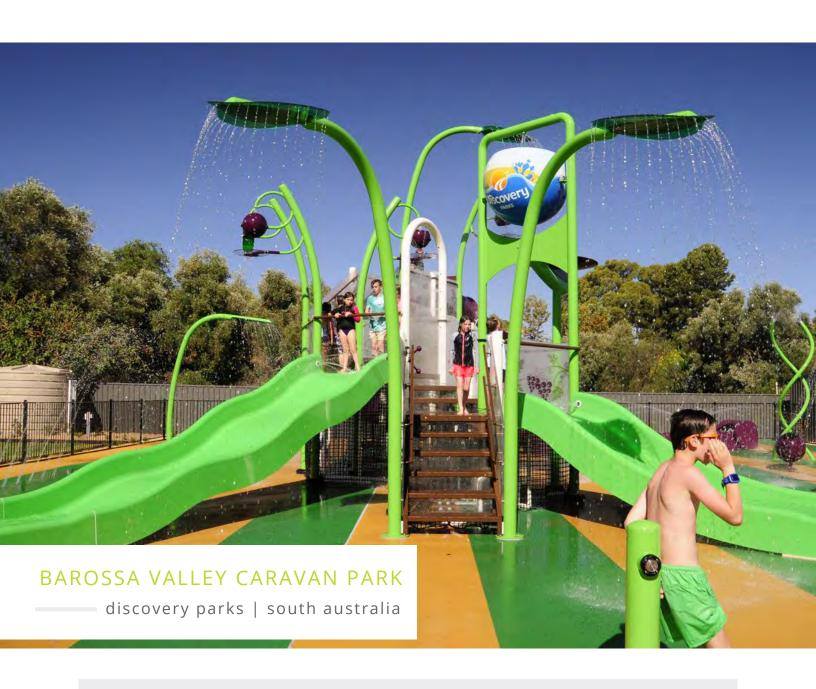




## ENSURE OPTIMUM PLAY VALUE AT EVERY LEVEL.

From ground level spray patterns and interactive cannons, to sky high tipping buckets and friendly creatures that shine with AquaLume™ details, Activity Towers lets everyone play at their own level. Work with Waterplay to carefully craft a stunning attraction unique to your play space.

 $\label{thm:product} \mbox{ Visit www.waterplay.com for detailed product information.}$ 



INSPIRED BY BAROSSA VALLEY'S LUSH VINEYARDS, THIS ACTIVITY TOWER COMES TO LIFE WITH GIANT SHOWERING LEAVES AND SNEAKY GRAPE BUCKETS THAT FILL WITH WATER BEFORE SPILLING ONTO WATERPLAYERS BELOW. AT 500 SQUARE METRES, THE ATTRACTION OFFERS SOMETHING FOR THE WHOLE FAMILY WITH AGE APPROPRIATE PLAY ZONES. TODDLERS CAN EXPLORE GENTLE SPRAY FEATURES, WHILE THRILL-SEEKING WATERPLAYERS (PARENTS INCLUDED) CAN GET DRENCHED UNDER THE MEGA SOAKER'S 40 GALLON SPLASH!

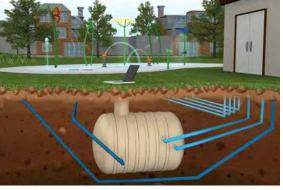


# WATER MANAGEMENT SOLUTIONS



#### CREATE SUSTAINABLE PLAY SPACES.

Water management is about making the water work for the specific needs of your aquatic play design and the surrounding infrastructure. With options for every project, Waterplay's tools and systems lead the industry in technology and function. Knowing what happens with the water is a big part of your project, work with Waterplay to find the best solution for your space.





#### THE TOOLS

#### MANIFOLD Command the water.

The manifold is the workhorse behind water distribution. Waterplay's high efficiency manifold ensures that water gets to where it needs to be with the flow rate that you require.



ACTIVATOR Start the fun. Optimize water use and maximize play value with Waterplay's on demand activators. A perfect solution for reducing water consumption while creating a dynamic play experience. Push, spin or turn to start the flow of water!

#### CONTROLLER

Distribute the water.

The brains behind the operation—the controller tells the water what it should do and when to do it. Waterplay's smartPLAY™ Controller works in conjunction with the manifold and activator to create the perfect play experience for your project.

#### Waterplay smartACCESS™

REMOTE ACCESS ENABLED

Puts water control in your hands...wherever you are.

**AUTOMATED DATA LOGGING** 

**ONLINE ACCESS** 

SIMPLE USER INTERFACE

MONITOR MULTIPLE PARKS

#### THE SYSTEMS



#### RECIRCULATION

Waterplay's recirculation system functions as a closed water management unit that continually treats and recirculates water to and from your play space. Specially engineered and modular, this system is also convenient for areas with limited space.

#### FLOW THROUGH

Flow through water management system drains into the local sanitary or storm drain system. The water is then handled according to local municipal water management strategies.

#### RETAIN & REUSE

Retain & reuse water management systems capture and re-purposes water from the play pad for alternative uses in the community.



Recreational tables, benches and stools for the whole family.



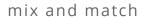


Floating leaves bring a sense of motion to still spaces, with a table and seating design that's perfect for playing, picnicking and relaxing.









Bring the natural beauty of the coast inland. Sea shell shapes and smooth pebbles create unique shoreline gathering places designed for outdoor meals, relaxing and daydreaming.









picnic tables



stools and benches



mix and match

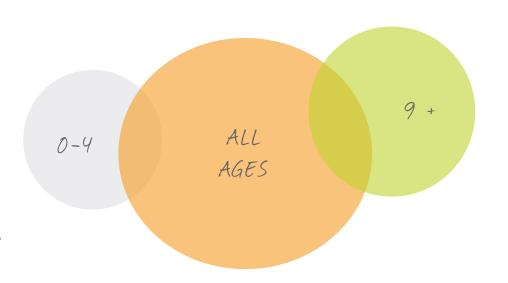
Visit www.waterplay.com for detailed product information.

# INSPIRATION

DESIGN FOR INTERACTION & PLAY

## PLAY ZONES

Ensure your space is safe and stimulating for all ages and abilities with play zones.





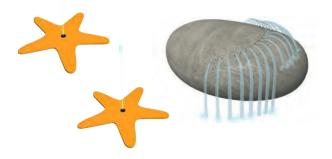
Good design has a story to tell.

## INCLUSIVITY

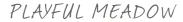
The naturally inclusive landscape of the aquatic play pad and the features that bring it to life, gather people together for a fun adventure that satisfies unique physical and cognitive needs while allowing for a wide range of accessibility for all ages and abilities.


# PLAY CLUSTERST

Encourage specific play styles through clusters of play perfect for any setting.



STARFISH TOGETHER WITH A CIRCLE OF STONES CREATE A CONTEMPLATIVE PLAY SPACE OR MOMENTARY ESCAPE FROM A BUSTLING URBAN ENVIRONMENT.





SERENE STONES

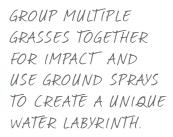






CRITTERS IN THE GRASS





# INSPIRATION



BEIGE · VANILLA · YELLOW · MELON · ORANGE · RED · MAROON · PLUM · PURPLE · ROYAL BLUE

Stories come to life through colour. Deep blues and gentle greens, sharp reds and muted creams, each of these colours can align with a theme, place, adventure or moment in history to provide narrative to your space design.

Choose a Colour Collection unique to your project or choose from one of Waterplay's carefully crafted preset collections. Dare to be bold with colour!





## TECHNOLOGIES + MATERIALS

#### PAINT & COLOUR

Designed to withstand the elements, our super durable, lead-free powder coating is built to stand up to extreme climate temperatures, moisture and UV exposure.



#### 360° ROTATIONAL HUB

Easy movement for all ages and abilities, the 360° rotational hub features continuous and smooth movement. Adjustable spray zones ensure that this durable hub meets the needs and requirements of all play pad designs.

#### CAUSE & EFFECT

Push, spin, plug, turn, aim and jump, Waterplay's product designs encourage waterplayers to collaborate, explore and push the bounds of play to new limits through technologies that encourage interaction and discovery.





#### ACTIVATION

Optimize water use! Waterplay's on-demand and action activators let waterplayers of all ages and abilities control when the water is turned on. A great way to reduce water consumption while creating a dynamic play experience.



We are committed to manufacturing products with low flow rates and encouraging play space design that takes into consideration sustainable water consumption through activation, sequencing and water management best practices.

## playPHASE"

Phase your installation, expand your play space and easily retrofit with playPHASE™, a flush-to-grade anchoring system that eliminates the need for toe guards, creates a clean aesthetic and allows for streamlined installation.

## play CONNECT "

The industry's first modular feature mounting system for activity towers, playCONNECT™ was designed to grow with your play space, delivering the perfect solutions at each stage. Keep waterplayers coming back for more with new features and splashes! Add, remove or replace features with playCONNECT™ to extend the lifetime of your structure.

#### mounting systems







Make a statement in your next design with Waterplay's AquaLume™, an impact resistant and durable polymer that blends colour with water and light for a truly stunning play experience.

AquaLume™

Non-toxic, durable and vandal resistant, our industry-leading materials are carefully selected to ensure a safe play experience that stands the test of time. We CARE about quality as well as the world we leave behind for future generations. Our industry-leading materials take into consideration their post-consumer life cycle and are backed by a comprehensive warranty.

materials

# PRODUCT SPECIFICATIONS

PRODUCT	HEIGHT	FLOW	PAGE
CIRQUE COLLECT	TION		
AQUA-BATIC	118" 2997 mm	6 GPM 23 LPM	8
AQUA-DROP	132" 3353 mm	5 GPM 19 LPM	9
AQUA-KNOT	118" 2997 mm	10 GPM 38 LPM	8
BATON	41" 1041 mm	16 GPM 61 LPM	9
BIG TOP SOAKER	178" 4521 mm	30 GPM 113 LPM	9
BOINGO (WITH GEYSER)	21" 533 mm	6 GPM 23 LPM	8
CANNON	58" 1473 mm	6 GPM 23 LPM	8
CANNONBALL	136" 3454 mm	8 GPM 30 LPM	8
DJEMBE	22" 559 mm	14 GPM 53 LPM	9
ENCORE	132" 3353 mm	2 GPM 8 LPM	9
PARASOL	105" 2667 mm	20 GPM 76 LPM	9
PRESTO	43" 1092 mm	N/A	9
RINGLING	40" 1016 mm	9 GPM 34 LPM	8
RINGMASTER	43" 1092 mm	N/A	9
ROUE-CYR	82" 2083 mm	10 GPM 38 LPM	8

ROUE-CYR	2083 mm	38 LPM	8
4	48.66	Side.	
	<b>678</b>		
	Marie San		
Δ			Sale
1.0			Out
		IRQUE   pag	ge 8
		100 mg	

PRODUCT	HEIGHT	FLOW	PAGE
GRASSLANDS CO	LLECTION		
ANETH BLOOM 1	128" 3251 mm	10 GPM 38 LPM	13
ANETH BLOOM 3	154" 3912 mm	20 GPM 76 LPM	13
ANTS 3	0" 0 mm	3 GPM 11 LPM	13
ANTS 5	0" 0 mm	5 GPM 19 LPM	13
BLUE BOTTLE	105" 2667 mm	10 GPM 38 LPM	13
BOTTLE BUD	86" 2184 mm	1 GPM 4 LPM	13
CHARLOTTE	145" 3683 mm	10 GPM 38 LPM	12
CORN POPPY	127" 3226 mm	10 GPM 38 LPM	13
CRITTER 1	23" 584 mm	2 GPM 8 LPM	12
CRITTER 2	36" 914 mm	2 GPM 8 LPM	12
DEW DROP	128" 3251 mm	10 GPM 38 LPM	12
FLUTTER	147" 3734 mm	10 GPM 38 LPM	12
FROG	0" 0 mm	3 GPM 11 LPM	13
GECKO	0" 0 mm	4 GPM 15 LPM	13
GRASS 1	117" 2972 mm	N/A	12
GRASS 2	128" 3251 mm	N/A	12
GRASS 3	145" 3683 mm	N/A	12
LADYBUG SOAKER	186" 4724 mm	30 GPM 113 LPM	13
MORNING GRASS 1	117" 2972 mm	3 GPM 11 LPM	12



PRODUCT	HEIGHT	FLOW	PAGE
MORNING GRASS 2	128" 3251 mm	3 GPM 11 LPM	12
MORNING GRASS 3	145" 3683 mm	3 GPM 11 LPM	12
POPPY BUD	61" 1549 mm	1 GPM 5 LPM	13
SNAKE	0" 0 mm	5 GPM 19 LPM	13
SPARX	139" 3531 mm	15 GPM 57 LPM	12
SPROUT	43" 1092 mm	N/A	12
SHORELINE COLL	ECTION		
BEACH BALL SOAKER	163" 4150 mm	30 GPM 113 LPM	19
BUOY SPRAY	0" 0 mm	12 GPM 45 LPM	19
CERITH SPRAY	0" 0 mm	12 GPM 45 LPM	19
CLAMSHELL SPRAY	0" 0 mm	12 GPM 45 LPM	19
KITE	144" 3657 mm	4 GPM 15 LPM	18
MARRAM GRASS	119" 3029 mm	6 GPM 23 LPM	18
MOONSNAIL SPRAY	0" 0 mm	12 GPM 45 LPM	19
SEAGULL	122" 3106 mm	5 GPM 19 LPM	18
STARFISH SPRAY	0" 0 mm	12 GPM 45 LPM	19
TURTLE SPRAY	0" 0 mm	12 GPM 45 LPM	19
TURTLE TOT SPRAY	0" 0 mm	12 GPM 45 LPM	19
WATER FLOWER	105" 2663 mm	10 GPM 38 LPM	18
WHIRLER	31" 782 mm	N/A	18



PAGE

PRODUCT	HEIGHT	FLOW	PAGE	PRODUCT	HEIGHT	FLOW	PAGE	PRODUCT	HEIGHT	FLOW
WINDSOCK	126" 3204 mm	4 GPM 15 LPM	18	REVOLUTIONS CO	OLLECTION			AQUA ARCH	64" 1626 mm	6 GPM 23 LPM
DISCOVERY STREA	AM			BLOOMIN' SOAKER 1	106" 3692 mm	15 GPM 57 LPM	24	BUBBLE TROUBLE	105" 2667 mm	20 GPM 76 LPM
DS-DUCK WHEEL	21" 531mm	N/A	20	BLOOMIN' SOAKER 2	124" 3150 mm	30 GPM 114 LPM	24	COOLTRANE	130" 3302 mm	4 GPM 15 LPM
DS-LITTLE BEND	9" 229 mm	N/A	20	FUN-BRELLA	37" 940 mm	16 GPM 61 LPM	25	COSMIC CANNON	37" 940 mm	6 GPM 23 LPM
DS-LONG BEND	9" 229 mm	N/A	20	HELICES	133" 3378 mm	2 GPM 8 LPM	25	DIZZY	129" 3277 mm	4 GPM 15 LPM
DS-OCEAN	9" 229 mm	N/A	20	MEGA SOAKER	213" 5410 mm	50 GPM 190 LPM	24	FUN-BRELLA	37" 940 mm	16 GPM 61 LPM
DS-ONE FISH	9" 229 mm	N/A	20	POWER POST	42" 1067 mm	N/A	25	MAESTRO	41" 1141 mm	N/A
DS-SEA BLOSSOM	9" 229 mm	N/A	20	SOLIS 24	24" 610 mm	6 GPM 23 LPM	25	MAGNIF-EYE	35" 889 mm	4 GPM 15 LPM
DS-SEA GRASS	6" 152 mm	N/A	20	SOLIS 36	36" 914 mm	6 GPM 23 LPM	25	MISTY TWISTY	47" 1189 mm	3 GPM 12 LPM
DS-SPRING	9" 229 mm	20 GPM 76 LPM	20	SPIN SPRAY 1	80" 2032 mm	3 GPM 11 LPM	25	POPS	133" 3378 mm	4 GPM 15 LPM
DS-STOUT MOUSE	8" 211 mm	N/A	20	SPIN SPRAY 2	101" 2565 mm	3 GPM 11 LPM	25	RAINBOW	64" 1626 mm	24 GPM 91 LPM
DS-TWO FISH	9" 229 mm	N/A	20	SPINNY SQUIRT	22" 559 mm	3 GPM 11 LPM	25	SNEAKY SOAKER 3	134" 3404 mm	25 GPM 95 LPM
DS-WET WELLY	12" 305 mm	N/A	20	SPLASH BLASTER	35" 889 mm	4 GPM 15 LPM	25	SNEAKY SPIN SOAKER 2	129" 3277 mm	14 GPM 53 LPM
STONES				SPIRAL TUNNEL	79" 2007 mm	24 GPM 91 LPM	24	SOUND SPRAY	0" 0 mm	12 GPM 45 LPM
SAND STONE 1	24" 610 mm	N/A	21	TEAM BLASTER	37" 940 mm	8 GPM 30 LPM	25	TAPPIN' TUNES	0" 0 mm	8 GPM 30 LPM
SAND STONE 2	11" 279 mm	N/A	21	TWIST N' SPILL 1	139" 3531 mm	8 GPM 30 LPM	24	U.S.O.	24" 610 mm	10 GPM 38 LPM
SAND STONE 3	12" 305 mm	N/A	21	TWIST N' SPILL 2	139" 3531 mm	16 GPM 61 LPM	24	WAVY WAND	146" 3708 mm	6 GPM 23 LPM
SURF STONE 1	10" 254 mm	5 GPM 19 LPM	21	WATER-O	79" 2007 mm	6 GPM 23 LPM	24	NATURE COLLEC	TION • WILDW	OOD
SURF STONE 2	11" 279 mm	5 GPM 19 LPM	21	U.S.O.	24" 610 mm	10 GPM 38 LPM	25	CATERSPILLER	106" 2694 mm	5 GPM 19 LPM
SURF STONE 3	10" 254 mm	5 GPM 19 LPM	21	JAMSESSIONS CO	LLECTION			CAT TAIL	127" 3226 mm	6 GPM 23 LPM







PRODUCT	HEIGHT	FLOW	PAGE
DAISY MAE	118" 2997 mm	3 GPM 12 LPM	33
DAISY MAE WINDY	128" 3251 mm	3 GPM 12 LPM	33
FUN-BRELLA	37" 940 mm	16 GPM 61 LPM	32
FUN-GUY	25" 635 mm	5 GPM 19 LPM	32
LEAFLET	108" 2743 mm	25 GPM 95 LPM	33
PAPILLON	94" 2388 mm	8 GPM 29 LPM	32
POWER POST	42" 1067 mm	N/A	32
RAIN CAP	108" 2743 mm	5 GPM 19 LPM	33
RAIN FOREST	140" 3556 mm	6 GPM 23 LPM	33
TRILLI LILLY	129" 3277 mm	3 GPM 12 LPM	33
TRILLI LILLY WINDY	118" 2997 mm	3 GPM 12 LPM	33
WATERLEAF	109" 2769 mm	12 GPM 45 LPM	33
WIGGLY	34" 864 mm	3 GPM 12 LPM	32
WIGGLY JR.	30" 762 mm	3 GPM 12 LPM	32
WIGGLY SR.	37" 940 mm	3 GPM 12 LPM	32
NATURE COLLECT	ΓΙΟΝ • RANCH	& JUNGLE	
CHARGER	105" 2667 mm	9 GPM 34 LPM	36
GEROME	132" 3353 mm	9 GPM 34 LPM	37
POLY PALM	118" 2997 mm	3 GPM 12 LPM	37
POLY PALM WINDY	129" 3277 mm	3 GPM 12 LPM	37

PRODUCT	HEIGHT	FLOW	PAGE
WATER TOWER	133" 3378 mm	13 GPM 49 LPM	36
NAUTICAL COLLEC	TION • HIGH	SEAS	
ANCHORS AWAY	133" 3378 mm	6 GPM 23 LPM	41
BLUE WHALE BODY	79" 3378 mm	15 GPM 53 LPM	40
CALYPSO	37" 940 mm	18 GPM 68 LPM	41
CARRONADE	38" 965 mm	6 GPM 23 LPM	41
CROW'S NEST	162" 4115 mm	8 GPM 30 LPM	41
CYCLONE	38" 965 mm	16 GPM 61 LPM	40
FISHIN' POLE	141" 3581 mm	5 GPM 19 LPM	41
FUN-BRELLA	37" 940 mm	16 GPM 61 LPM	40
MAGNIF-EYE	35" 889 mm	4 GPM 14 LPM	40
OCTOPUS	30" 762 mm	15 GPM 57 LPM	40
PERRY SCOPE	104" 2642 mm	6 GPM 23 LPM	41
OGOPOGO	101" 2565 mm	10 GPM 38 LPM	40
OGO (HEAD ONLY)	101" 2565 mm	10 GPM 38 LPM	40
POLY PALM	118" 2997 mm	3 GPM 12 LPM	41
POLY PALM COCO	124" 3152 mm	3 GPM 12 LPM	41
POLY PALM WINDY	129" 3277 mm	3 GPM 12 LPM	41
POWER POST	42" 1067 mm	N/A	41
SAIL AWAY 1	162" 4115 mm	4 GPM 15 LPM	41

PRODUCT	HEIGHT	FLOW	PAGE
SAIL AWAY 2	162" 4115 mm	5 GPM 19 LPM	41
SAIL AWAY SPIN 1	162" 4115 mm	4 GPM 15 LPM	41
SAIL AWAY SPIN 2	162" 4115 mm	6 GPM 23 LPM	41
WHALE TAIL	101" 2565 mm	12 GPM 45 LPM	40
NAUTICAL COLLE	CTION • SURF	SPRAY	
RAIN CAP	108" 2743 mm	5 GPM 19 LPM	44
SOLIS 24	24" 610 mm	6 GPM 23 LPM	44
SOLIS 36	36" 914 mm	6 GPM 23 LPM	44
SURF BOARD	90" 2286 mm	4 GPM 14 LPM	44
SURF CANNON	43" 1092 mm	1 GPM 4 LPM	44
KALEIDOSCOPE C	COLLECTION		
ARCHIE	89" 2261 mm	5 GPM 19 LPM	49
CURVY CANE	131" 3327 mm	6 GPM 23 LPM	49
FROGGIE-O	88" 2235 mm	6 GPM 23 LPM	49
FUN-GUY	25" 635 mm	5 GPM 19 LPM	48
HULA POST	113" 2870 mm	10 GPM 38 LPM	49
MIST STICK	51" 1295 mm	6 GPM 23 LPM	48
MISTY TWISTY	47" 1189 mm	3 GPM 11 LPM	48
	1105111111		
O-RIGINAL	120" 3048"	6 GPM 23 LPM	49







PRODUCT	HEIGHT	FLOW	PAGE
SPIN-A-ROO	109" 2769 mm	4 GPM 15 LPM	48
SPINNY SQUIRT	22" 559 mm	3 GPM 12 LPM	48
SNEAKY SOAKER 3	134" 3404 mm	25 GPM 95 LPM	49
SNEAKY SPIN SOAKER 2	129" 3277 mm	14 GPM 53 LPM	49
SPLASH BLASTER	35" 889 mm	4 GPM 15 LPM	48
SPIRAL TUNNEL	79" 2007 mm	24 GPM 91 LPM	49
WAVY WAND	146" 3708 mm	6 GPM 23 LPM	49
PLAY PALS			
CYCLONE	38" 965 mm	16 GPM 61 LPM	51
FUN-BRELLA	37" 940 mm	16 GPM 61 LPM	50
FUN-GUY	25" 635 mm	5 GPM 19 LPM	50
HELICES	133" 3378 mm	2 GPM 8 LPM	50
MEGA SOAKER	208" 5273 mm	50 GPM 190 LPM	50
MISTY TWISTY	47" 1189 mm	3 GPM 12 LPM	51
O-RIGINAL	120" 3048"	6 GPM 23 LPM	50
POWER POST	42" 1067 mm	N/A	51
SNEAKY SOAKER 2	134" 3404 mm	17 GPM 64 LPM	51
SNEAKY SOAKER 3	134" 3404 mm	25 GPM 95 LPM	51
SNEAKY SPIN SOAKER 2	129" 3277 mm	14 GPM 53 LPM	51
SNEAKY SPIN SOAKER 3	129" 3277 mm	25 GPM 95 LPM	51
SPINNY SQUIRT	22" 559 mm	3 GPM 12 LPM	50
SPIRAL TUNNEL	79" 2007 mm	24 GPM 91 LPM	50
SPLASH BLASTER	35" 889 LPM	4 GPM 15 LPM	51
TEAM BLASTER	37" 940 mm	8 GPM 30 LPM	51
U.S.O	24" 610 mm	10 GPM 38 LPM	50
WATER-O	79" 2007 mm	6 GPM 23 LPM	50

PRODUCT	HEIGHT	FLOW	PAGE
GROUND SPRAYS			
BUTTERCUP	0" 0 mm	9 GPM 34 LPM	56
CHARLOTTE'S WEB	0" 0 mm	7 GPM 26 LPM	56
CONFETTI SPRAY	0" 0 mm	6 GPM 23 LPM	57
DOUGHNUT	0" 0 mm	6 GPM 23 LPM	52
FOUNTAIN MOUNTAIN	0" 0 mm	13 GPM 49 LPM	57
GEYSER	0" 0 mm	6 GPM 23 LPM	57
GROUP VOLCANO	0" 0 mm	15 GPM 57 LPM	52
GUSHER	0" 0 mm	20 GPM 76 LPM	57
LILY PAD (SPRAY COVER)	0" 0 mm	N/A	53
MISTY MOUNTAIN	0" 0 mm	1 GPM 4 LPM	57
MONSTER 5	0" 0 mm	32 GPM 121 LPM	57
MOP TOP	0" 0 mm	12 GPM 45 LPM	56
POP IT	0" 0 mm	1 GPM 4 LPM	53
PUDDLES 1	0" 0 mm	5 GPM 19 LPM	55
PUDDLES 2	0" 0 mm	5 GPM 19 LPM	55
PUDDLES 3	0" 0 mm	5 GPM 19 LPM	55



PRODUCT	HEIGHT	FLOW	PAGE
SOLO SPURT	0" 0 mm	2 GPM 8 LPM	57
SOUND SPRAY	0" 0 mm	12 GPM 45 LPM	56
SPLIT SPURT	0" 0 mm	4 GPM 15 LPM	53
SPRAY TUNNEL 4	0" 0 mm	24 GPM 91 LPM	53
SPRAY TUNNEL 8	0" 0 mm	48 GPM 182 LPM	53
STARLET	0" 0 mm	7 GPM 26 LPM	56
STEADY STREAM	0" 0 mm	2 GPM 8 LPM	52
STRAIGHT UP	0" 0 mm	6 GPM 23 LPM	57
TAPPIN' TUNES	0" 0 mm	8 GPM 30 LPM	56
TEAM EFFECT	0" 0 mm	15 GPM 57 LPM	52
TEAM EFFECT (MINI)	0" 0 mm	15 GPM 57 LPM	52
TIDAL WAVE	0" 0 mm	20 GPM 76 LPM	52
TILTY POP-IT	0" 0 mm	1 GPM 4 LPM	53
TOWER SPRAY	0" 0 mm	8 GPM 30 LPM	56
TULIP	0" 0 mm	15 GPM 53 LPM	57
TWIN SPURT	0" 0 mm	4 GPM 14 LPM	52
WAVE	0" 0 mm	6 GPM 23 LPM	52

Due to our commitment to continuous improvement and innovation, Waterplay Solutions Corp.® reserves the right to change product specifications without notice. Where dimensions or performance criteria are critical, please contact us for the latest product information. The products, designs and photographs contained in this catalogue are protected by international copyright and other laws 2017. Waterplay is a registered trademark of Kinderplay Designs Incorporated and is used under license. Copyright © 2017 Waterplay® Solutions Corp. All Rights Reserved.



## www.waterplay.com



With over 30 years of industry experience, Waterplay has helped shaped thousands of aquatic play spaces around the world. Quality, tireless dedication to innovation and unmatched customer service are what set us apart from our competitors. Contact us today to experience #theWaterplayDifference.

1.800.590.5552 (USA & CAN) | +1 (250) 712.3393 (INTL)

Visit www.waterplay.com today and be a part of our social network:











#### WATERPLAY INTERACTIVE

Our online project building tool complete with rendering capabilities and product documentation lets you create your dream design anytime.

Visit www.waterplay.com to get started on your next project today.





